#### **RESEARCH REVIEW**

# Experimental strategies to assess the biological ramifications of multiple drivers of global ocean change—A review

Philip W. Boyd <sup>1,2</sup>   Sinead Collins <sup>3</sup>   Sam Dupont <sup>4</sup>   Katharina Fabricius <sup>5</sup>
Jean-Pierre Gattuso <sup>6</sup> 💿   Jonathan Havenhand <sup>7</sup> 💿   David A. Hutchins <sup>8</sup>
Ulf Riebesell $^9$   Max S. Rintoul $^2$   Marcello Vichi $^{10}$   Haimanti Biswas $^{11}$
Aurea Ciotti $^{12}$   Kunshan Gao $^{13}$   Marion Gehlen $^{14}$   Catriona L. Hurd $^1$
Haruko Kurihara <sup>15</sup>   Christina M. McGraw <sup>16</sup>   Jorge M. Navarro <sup>17</sup> 🝺
Göran E. Nilsson <sup>18</sup>   Uta Passow <sup>19</sup>   Hans-Otto Pörtner <sup>20</sup>

<sup>1</sup>Institute for Marine and Antarctic Studies, University of Tasmania, Hobart, Tas., Australia

<sup>2</sup>Antarctic Climate and Ecosystems Cooperative Research Centre, University of Tasmania, Hobart, Tas., Australia

<sup>3</sup>Institute of Evolutionary Biology, University of Edinburgh, Edinburgh, UK

<sup>4</sup>Department of Biological & Environmental Sciences – Kristineberg, University of Gothenburg, Gothenburg, Sweden

<sup>5</sup>Australian Institute of Marine Science, Townsville, Australia

<sup>6</sup>Observatoire Océanologique, Laboratoire d'Océanographie, CNRS-UPMC, Villefranche-Sur-Mer, France

<sup>7</sup>Department of Marine Sciences – Tjärnö, University of Gothenburg, Gothenburg, Sweden

<sup>8</sup>University of Southern California, Los Angeles, CA, USA

<sup>9</sup>GEOMAR Helmholtz Centre for Ocean Research Kiel, Kiel, Germany

<sup>10</sup>Marine Research Institute and Department of Oceanography, University of Cape Town, Cape Town, South Africa

<sup>11</sup>National Institute of Oceanography, Dona Paula, Goa, India

<sup>12</sup>Centro de Biologia Marinha, Universidade de São Paulo, Sao Sebastiao, São Paulo, Brazil

<sup>13</sup>State Key Laboratory of Marine Environmental Science, Xiamen University, Xiamen, Fujian, China

<sup>14</sup>Laboratoire des Sciences du Climat et de l'Environnement, Gif-Sur-Yvette, France

<sup>15</sup>University of the Ryukyus, Okinawa, Nishihara, Japan

<sup>16</sup>Department of Chemistry, NIWA/University of Otago Research Centre for Oceanography, University of Otago, Dunedin, New Zealand

<sup>17</sup>Instituto de Ciencias Marinas y Limnológicas, Centro FONDAP de Investigación en Dinámica de Ecosistemas Marinos de Altas Latitudes (IDEAL), Universidad Austral de Chile, Valdivia, Chile

<sup>18</sup>Department of Biosciences, University of Oslo, Oslo, Norway

<sup>19</sup>Marine Science Institute, UC Santa Barbara, Santa Barbara, CA, USA

<sup>20</sup>Helmholtz Centre for Polar and Marine Research, Alfred Wegener Institute, Bremerhaven, Germany

#### Correspondence

Philip W. Boyd, Institute for Marine and Antarctic Studies, University of Tasmania, Hobart, Tas., Australia. Email: philip.boyd@utas.edu.au

#### Funding information

Scientific Council for Oceanographic Research, Grant/Award Number: WG149

#### Abstract

Marine life is controlled by multiple physical and chemical drivers and by diverse ecological processes. Many of these oceanic properties are being altered by climate change and other anthropogenic pressures. Hence, identifying the influences of multifaceted ocean change, from local to global scales, is a complex task. To guide policy-making and make projections of the future of the marine biosphere, it is essential to understand biological responses at physiological, evolutionary and ecological levels. Here, we contrast and compare different approaches to multiple driver experiments that aim to elucidate biological responses to a complex matrix of ocean

global change. We present the benefits and the challenges of each approach with a focus on marine research, and guidelines to navigate through these different categories to help identify strategies that might best address research questions in fundamental physiology, experimental evolutionary biology and community ecology. Our review reveals that the field of multiple driver research is being pulled in complementary directions: the need for reductionist approaches to obtain processoriented, mechanistic understanding and a requirement to quantify responses to projected future scenarios of ocean change. We conclude the review with recommendations on how best to align different experimental approaches to contribute fundamental information needed for science-based policy formulation.

#### KEYWORDS

design, experiments, multiple drivers, ocean, stressors

### 1 | INTRODUCTION—THE CHALLENGES OF MULTIPLE DRIVERS AND MARINE LIFE

The global environment is rapidly being transformed by anthropogenic climate change, altering physical and chemical properties at an accelerating rate and bringing the Earth system into uncharted territory (Gunderson, Armstrong, & Stillman, 2016; IPCC, 2013). The imprint of climate change is already evident on multiple ocean properties (Dore, Lukas, Sadler, Church, & Karl, 2009; IPCC Summary for Policymakers, 2014) many of which shape the physiology and ecology of marine life. Ocean global change will have detrimental consequences for many organisms and beneficial effects for others, but levels of confidence around the magnitude and direction of these effects are often low, especially when projecting 50 years or more from now (Gattuso et al., 2015). Reducing uncertainty around projections of future change in marine ecosystems, and the goods and services they provide, is thus of paramount importance if we are to better predict responses of marine organisms and ecosystems to ocean global change. However, this represents a formidable challenge since the number of potential permutations of change involved is very large and often requires an interdisciplinary approach.

All approaches to investigate biological responses to environmental changes have benefits and limitations, and there is no single ideal method. Five main strategies have been widely applied to better understand how marine life interacts with environmental change (Figure 1). Each approach has been employed to provide biological projections in climate change modelling simulations (Ridgwell et al., 2009). Together, they offer diverse insights into the responses of marine biota to multiple drivers. Here we employ the term "driver" in preference to "stressor," because effects of a driver can be either positive or negative, depending on the organism, process or community being considered (Boyd & Hutchins, 2012).

Proxies for near-future global ocean change have been employed from the geological past, such as the Paleocene–Eocene Thermal Maximum (PETM; Gibbs et al., 2016) and from present-day marine ecosystems, such as submarine vents that release CO<sub>2</sub> (Hall-Spencer et al., 2008). Such surrogates have the potential to provide a holistic approach to investigating biotic responses to sustained change. During the PETM, and over millennia, the ocean was warmer (~5°C), with more CO<sub>2</sub> (>1,000 µatm ppmv), and more oligotrophic than today. The fossil record provides insights into the influence of long-term change across multiple trophic levels such as species' extinctions and emergences (Gibbs et al., 2016). Submarine CO<sub>2</sub> vents also offer insights into the response of an entire community to altered conditions (particularly acidification) over timescales of months to decades and more (Hall-Spencer et al., 2008). However, proxies do not provide exact analogues for present-day global ocean change. For example, the PETM comprised rates of change that were tenfold slower than those in the modern ocean (Hönisch et al., 2012; Zeebe, Ridgwell, & Zachos, 2016); submarine vents mainly provide insights into the influence of a single driver (CO<sub>2</sub>) rather than multiple drivers (Figure 1); and CO<sub>2</sub> vent systems reveal responses of a localized benthic community operating in an otherwise unacidified ocean, rather than the longterm system-wide effects that accrue under ocean global change.

The other approaches presented in Figure 1 are firstly contemporary observations such as those from long-lived organisms (Thresher, Tilbrook, Fallon, Wilson, & Adkins, 2011), regional or temporal gradients (Beaufort et al. 2011; Cubillos et al., 2007) or ocean time-series (Rivero-Calle, Gnanadesikan, Del Castillo, Balch, & Guikema, 2015). Second, they comprise manipulative experiments (Wernberg, Smale, & Thomsen, 2012) including both small-volume "microcosm" methods often used with single species or strains, and large-volume "mesocosm" techniques that usually incorporate natural assemblages. Observational approaches provide concurrent estimates of long-term (decades to centuries), high-resolution changes in environmental properties and responses by marine life, or "space for time" (see Dunne, Saleska, Fischer, & Harte, 2004) substitutes of long-term change (Figure 1). In contrast, manipulation experiments offer the potential for highly controlled mechanistic insights into the relationship between a driver (or drivers) and the physiological, evolutionary or ecological response of the study organism(s) (Riebesell & Gattuso, 2015).

#### Strengths

- Natural analogs for anthropogenic change
- Examine globally or regionally integrated ecosystem impacts
- Natural analogs for anthropogenic change
- Large, observable signals & ecosystem responses
- Detailed records over relevant timescales of change
- Extensive biological, chemical, & physical supporting data sets
- Many highly controlled and targeted treatments
- Extensive replication and statistical power possible
- Many species interactions capture indirect effects
- Strong environmental/ ecological relevance

#### **Approaches and Examples**





Modern observations Ocean time-series

Manipulative experiments Microcosms

Manipulative experiments Mesocosms

#### Limitations

- Emergence & extinction slower than anthropogenic change scenarios
- Low temporal & taxonomic resolution
- Driver combinations differ from future scenarios
- Recruitment from outside vent systems
- Limited spatial resolution
- Climate variability can obscure long-term trends (low signal:noise ratio)
- Few, or small, species
- Limited ecological realism
- Expensive & logistically difficult (especially for multiple drivers, long-term)
  Few replicates possible, low statistical power

**FIGURE 1** Strengths (left column) and limitations (right column) of the five main approaches (centre, rectangles) used to understand the effect of environmental drivers on marine biota. Major approaches include: Paleoceanographic studies of past natural climate shifts (Paleo-Proxies) such as the PETM event ~56 million years ago; Modern natural environments that can serve as proxies of particular anthropogenic change processes (Modern Proxies), such as acidification resulting from seafloor CO<sub>2</sub> vents or regions where naturally low-pH seawater is upwelled; Modern observations that capture extended temporal or spatial aspects of global change, including decadal-scale ocean monitoring sites such as the Bermuda Atlantic Time-Series; Manipulative microcosm experiments often used to carry out controlled experimentation on single species or small communities; and large-volume mesoscosm experiment enclosures and free ocean CO<sub>2</sub> enrichment (FOCE) experiments that are used to manipulate entire marine communities

However, again, there are drawbacks with regard to cost, degree of replication and ecological relevance to each of these approaches (Figure 1; Andersson et al., 2015; Havenhand, Dupont, & Quinn, 2010). For example, observational approaches are often confounded by the influence of natural climate variability (Edwards, Beaugrand, Helaouet, & Coombs, 2013), which may limit their ability to discern global ocean change trends, especially over shorter time spans. Manipulation experiments typically employ highly artificial systems over short periods (weeks (Kroeker, Kordas, Crim, & Singh, 2010), to months, but see Kawecki et al., 2012 or Lenski, 2017), presenting problems with extrapolation to longer timescales (see Hutchins & Boyd, 2016). Microcosm experiments are limited in their ability to predict ecosystem- or food web-level effects, while mesocosm experiments are constrained by their considerable expense and logistical difficulty, and are therefore sometimes difficult to adequately replicate (Figure 1). Thus, as we move along the continuum from simple, single species, small-scale experiments through mesocosm studies, to large, open, natural experiments, we increase ecological relevance at the cost of understanding individual mechanisms (Sommer, 2012). Nevertheless, the ability of manipulative experiments to provide mechanistic insights into how multiple drivers will influence marine life in a future ocean makes them powerful and flexible tools, particularly when cross-linked to other approaches presented in Figure 1. Together, these approaches have the potential to generate the required mechanistic understanding and predictive power to assess the effects of environmental change (Dupont & Pörtner, 2013; Sommer, Adrian, Bauer, & Winder, 2012), and thus are particularly suited to providing data for incorporation into models. WILEY— Global Change Biology

In this review, we commence with a brief historical perspective of ocean global change manipulation studies across a range of disciplines investigating the effects of single drivers. Note, these experimental approaches all rely on well-established conceptual advances in design and analysis that straddle many different disciplines (Table 1). We then chart the development of multiple driver experiments, and how their design and function has evolved. Next, we probe some of the emerging complexities of studying multiple drivers-specifically the increased number of combinations needed to document all the individual and interactive effects of drivers. This imperative leads to a discussion of the design and development of more complex experiments that forge stronger links between physiological, ecological and evolutionary approaches. We advocate the development of scientific questions that are directly relevant for society and therefore focus on solutions, policy formulation and increased public awareness of these issues. Each of these complex questions can only be answered by its own unique combination of experiments, designs and approaches. We conclude by tackling a central issue that emerges during our synthesis-the need for research strategies that combine testing the effects of holistic "IPCC-like" scenarios, with the development of better mechanistic understanding of specific biological responses to multiple drivers.

**TABLE 1** A selection of seminal reviews, syntheses, and overview papers mainly from the terrestrial literature that present the underlying precepts for the design of physiological, ecological and evolutionary experiments that are discussed here in the context of ocean global change biology and ecology

Discipline	Principles	References
Physiology and Ecology	Experiments—design and analysis	Quinn and Keough (2002)
Ecology	Experimental design and analysis	Scheiner and Gurevitch (1993)
Terrestrial Ecology	Experimental methods and their integration	Dunne et al. (2004)
Ecology	Ecosystem studies and global change	Schulze et al. (1999)
Evolution	Experimental design (microbes)	Elena and Lenski (2003)
Evolution	Experiments: theories, approaches, functions	Garland and Rose (2009)
Terrestrial Evolution	Population genetic: space for time substitutions	Phillimore, Hadfield, Jones, and Smithers (2010)
Aquatic Ecology	Scale of experimentation; realism vs. control	Sommer (2012)
Physiology/ Marine Biology	Physiology across scales	Pörtner (2012)
Physiology/ Marine Sciences	Multiple drivers and their interplay	Saito et al. (2008)

Sommer (2012) is an online electronic version of his 2003 publication.

#### 2 | SINGLE DRIVERS—PHYSIOLOGICAL, ECOLOGICAL OR EVOLUTIONARY STUDIES

An experimental design which determines the organismal response to a selected range of environmental conditions is termed here the *mechanistic approach*. This strategy, often employed using a gradient of treatments to reveal underlying mechanisms and/or to test theory, has been a cornerstone of organismal physiology for decades. Examples include phytoplankton nutrient uptake studies in which the kinetics were characterized across a wide range of nutrient conditions (Harrison, Parslow, & Conway, 1989), and physiological research, which has subsequently informed the development of physiological models based on oxygen or irradiance (Geider, MacIntyre, & Kana, 1996; Pörtner & Grieshaber, 1993). These models in turn lead to better experimental designs (Table 2). This single driver, gradient approach has also been adopted in an environmental context to study the effects of (e.g.) transient warming or low oxygen concentrations (Baumann, 2016).

In the last two decades, the proliferation of experimental studies into climate change effects on marine life has resulted in a marked divergence from this mechanistic/gradient approach. Multiple climate change scenarios, usually based on model projections for one or more environmental driver for the year 2100 and/or beyond (IPCC WG1, 2013) have been used to create a suite of discrete treatments, relative to a control centred on present-day or preindustrial conditions (termed here the *scenario-based approach*). This scenario-based approach has been widely employed to examine the effects of individual drivers, and combinations of drivers, on biota (see Yang, Hansson, & Gattuso, 2016), and is mainly distinguished from the mechanistic approach by the rationale for the choice, and levels, of driver(s) used in experiments to predict biological responses to environmental change.

In marine research, the field of ocean acidification has influenced the refinement of single driver experiments by developing robust recommendations for the replication of treatments, harmonization of experimental manipulations, and employment of future climate change scenarios (Riebesell, Fabry, Hansson, & Gattuso, 2010). The single driver experimental design has been popular (Yang et al., 2016), not least because of the relatively simple logistics needed to tackle a suite of experiments across a wide range of species or groups, which ultimately permits meta-analysis (Kroeker et al., 2013), and in tandem with modelling accelerates mechanistic understanding (e.g. Saito, Goepfert, & Ritt, 2008). Furthermore, single driver experiments provide a straightforward conceptual platform to launch more logistically challenging experimental designs such as those that test constant vs. fluctuating conditions (see Table 2).

A decade of diversification of the design of single driver manipulation studies enables their categorization into physiological, ecological and evolutionary studies (Table 2). Physiological scenario-based studies have mainly targeted 2–3 global change scenarios (e.g.  $CO_2$ levels during preindustrial revolution and the present day, and projected for year 2050 and in particular 2100, Riebesell et al., 2010). These studies have revealed a diverse range of organism-specific BOYD ET AL.

Global Change Biology

**TABLE 2** Summary of the main experimental approaches used in multiple driver research, their advantages, disadvantages and which research themes or fora they have mainly been used in. Note many of the research questions posed throughout this review cannot be solved by one single experiment or experimental approach. Scenario-based experiments not only permit more replication (because of fewer treatments and treatment combinations), and hence greater statistical power, within the available resources, and also enable tests of more drivers, in different combinations, and/or at more levels. This is essential for identifying emerging patterns of how drivers interact (e.g. Brennan & Collins, 2015). The benefits of such scenario testing include the development of practical methods to test for multidriver effects that integrate the modulating effects of interacting drivers, and which can be applied beyond the species-level (i.e. in community-level experimentation)

Experimental approach	Examples	Benefits	Disadvantages	Main uses
Single driver/ mechanistic	Warming (Eppley, 1972)	Intrinsic physiological status; Ability to build models (mathematical or conceptual) from studies of single driver and modes of action, and to iterate this "loop" (Baretta-Bekker, Riemann, Baretta, & Rasmussen, 1994)	No information on relative influence of other drivers	Reaction norm and reciprocal interface with models
Single driver/ constant conditions	Acidification (Dupont, Havenhand, Thorndyke, Peck, & Thorndyke, 2008)	Specific response to projected future conditions which can be invaluable if a sole driver is dominant (temperature/coral bleaching, Hughes et al., 2017)	No information on relative influence of other drivers, no information on ecological relevance (lack of realism)	Response to IPCC projections
Single driver/ fluctuations	Acidification (Cornwall et al., 2013; Eriander, Wrange, & Havenhand, 2015)	Specific response to projected future conditions and to the influence of natural environmental variability	No information on relative influence of other drivers, no information on ecological relevance (lack of realism)	Response to IPCC projections
Single driver/ competition experiment	Acidification (Krause et al., 2012)	Competition as opposed to single species	No information on relative influence of other drivers, limited information on ecological, relevance (lack of realism)	Comparative physiology, community ecology
Single driver/ community	FOCE, in situ pelagic mesocosms (Barry et al., 2014; Riebesell, Czerny, et al., 2013; Riebesell, Gattuso, et al. 2013) seeps (Fabricius et al., 2014)	In situ removes many laboratory artifacts Community as opposed to species response Preadapted communities (seeps)	Logistically challenging, no information on relative influence of other drivers	Comparative physiology, community ecology
Single driver/ evolution	Acidification/adaptation Schaum and Collins (2014)	Connects plastic and evolutionary responses, specific responses to projected future conditions	No information on relative influence of other drivers; size of experiments limits use to model species (but see Scheinin et al., 2015)	Microevolution
2 or 3 way multiple driver/one species	Warming and acidification (Parker, O'Connor, Raftos, Pörtner, & Ross, 2015)	Individual vs. interactive effects	No information on ecological relevance (lack of realism)	Comparative physiology
4 way multiple driver/one species	Warming, acidification, light and trace metals Xu et al. (2014)	Individual vs. interactive effects	Difficult to conduct and also interpret, no information on ecological relevance (lack of realism)	Comparative physiology
Multiple driver/ competition experiment	Warming/Acidification Moustaka-Gouni et al. (2016) (2 drivers)	Competition as opposed to single species	Limited information on ecological relevance (lack of realism)	Comparative physiology
Multiple driver/ community	Alsterberg et al. (2013)	Direct and indirect effects, synergies and antagonisms	Logistically difficult and resource intensive	Response to IPCC projections Community ecology

(Continues)

2243

WILEY Global Change Biology

#### TABLE 2 (Continued)

Experimental approach	Examples	Benefits	Disadvantages	Main uses
Multiple driver/ evolution	Brennan et al. (2017)	General evolutionary mechanism and limits; connects plastic and evolutionary responses	Logistically challenging and time- intensive, no information on ecological relevance (lack of realism)	Microevolution
Multiple driver/ "collapsed design"	Boyd et al. (2015)	Cumulative effects and influence of individual vs. interactive effects	No information on ecological relevance (lack of realism)	Reaction norm Response to IPCC projections
Multiple driver/ "fractional design"	Gunst and Mason (2009)	Efficient testing of main effects in large multidriver designs	No intermediate driver levels; frequently lack interaction terms	Identify key drivers in multidriver factorial designs
Multiple driver/ "reduced design"	(SCOR WG149) see https://scor149-ocean.com/	Cumulative combined effects; Increased power to test hypothesis of interest	No information on ecological relevance (lack of realism)	Reaction norm Response to IPCC projections

responses (ranging from detrimental, to no change, to modal or beneficial effects; Langer, Nehrke, Probert, Ly, & Ziveri, 2009; Ries, Cohen, & McCorkle, 2009). In contrast, the limited number of treatment levels used (Figure 2a), and/or inappropriately selected levels (Figure 2b), have often prevented these studies from identifying threshold levels in the relationship between physiological affinity and the environment. For example, differences in the response of planktonic nitrogen-fixers to elevated CO<sub>2</sub> (based on a limited number of treatments) have been reported (Gradoville, White, Böttjer, Church, & Letelier, 2014; Hutchins, Mulholland, & Fu, 2009; Law et al., 2012). Consequently, Hutchins, Fu, Webb, Walworth, and Tagliabue (2013) embarked on an in-depth mechanistic/gradient study of the CO<sub>2</sub> affinities of N-fixers based on a broader range of seven CO<sub>2</sub> concentrations. Their findings revealed distinctive CO<sub>2</sub> functional response curves for these diazotrophs, and provided a compelling explanation for the differences observed in the scenario-based studies.

Single drivers have also been used in more logistically challenging scenario-based experiments in which the response(s) of entire ecological communities to manipulation have been investigated (Gattuso et al., 2014; Riebesell, Czerny, et al., 2013; Riebesell, Gattuso, Thingstad, & Middelburg, 2013). Outcomes from such studies reflect the combined influence of direct impacts on individual species, and indirect effects resulting from, for example, shifts in community composition (Schulz et al., 2017; Taucher et al., 2017), prey palatability (Poore et al., 2013) and changes in competition (Hale, Calosi, Mcneill, Mieszkowska, & Widdicombe, 2011). Methods for separating direct and indirect effects are available (Alsterberg, Eklof, Gamfeldt, Havenhand, & Sundback, 2013; see below), but have been applied infrequently in such studies. Inherent in such community-/ ecosystem-level studies is the need to run the experiment for a longer period (months, often set by the response times of apex predators, such as planktivorous fish; Riebesell, Czerny, et al., 2013;

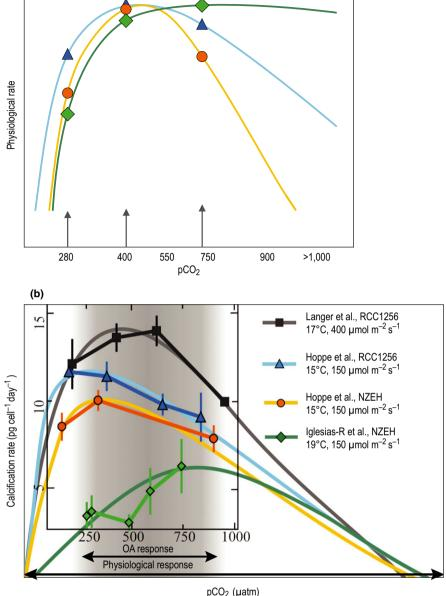
Riebesell, Gattuso, et al. 2013) in order to allow the spectrum of ecological interactions to take effect. Consequently, in contrast to the many single driver physiological studies reviewed by Kroeker et al. (2013), few large-scale (and hence longer term) experiments have been performed.

This lack of ecosystem-level and/or longer term (months to years) manipulation studies is an important omission as these spatial and temporal scales are the most relevant for projecting future effects (Riebesell & Gattuso, 2015). For example, a review of 110 marine global change experiments published between 2000 and 2009 reported that  $\sim$ 58% investigated single species and <19% investigated communities (Wernberg et al., 2012). Mesocosms (typically tens to thousands of litres, depending on the ecosystem) provide an important bridge between small, tightly controlled microcosm experiments such as interspecific competition experiments (Krause et al., 2012), which suffer from limited realism, and the exponentially greater complexity of natural systems in which mechanistic relationships across trophic levels often cannot be identified (Stewart et al., 2013; Table 2). Although mesocosms permit testing hypotheses at the community and ecosystem levels, stochastic divergent responses of replicate enclosures, and lack of lateral and/or vertical exchange are considered as potential intrinsic limitations of this approach (see e.g. Chave, 2013; Table 2). To date, the (often logistic) limitations on the number of replicate mesocosms mean that such community/ecosystem approaches have mainly targeted a scenario-based approach (Table 2). Making connections between the results of single species experimental settings and such larger scale mesocosm approaches will be needed to provide a mechanistic understanding at these large scales and will be a challenge for years to come.

The third broad category of single driver experiments has used the principles of experimental evolutionary biology to look at timescales of acclimatization (plastic responses that involve changes in FIGURE 2 (a) An illustration of the differing degrees of success with which a simple three-level experimental design (using preindustrial, present day and a year 2100 projection) may capture physiological thresholds. Inspection of the raw data (points) suggests largely similar responses among "species," however underlying response norms (lines) are very different. (b) Reveals the pitfalls of how small differences among selected driver levels can lead to very different interpretations of underlying physiological response curves when other drivers also change: n = 3(Hoppe et al., orange) captures the response norm reasonably well at 15°C, whereas n = 5 (Iglesias-Rodriguez et al., green) at 19°C does not; intermediate designs (n = 4) perform more, or less, well depending on the overall range of driver levels and location of the optimum (from Bach, Riebesell, Gutowska, Federwisch, & Schulz, 2015). Note: scenario approaches, that may lack underpinning mechanistic functions for response norms, may require more driver levels to resolve curvilinear responses

(a)

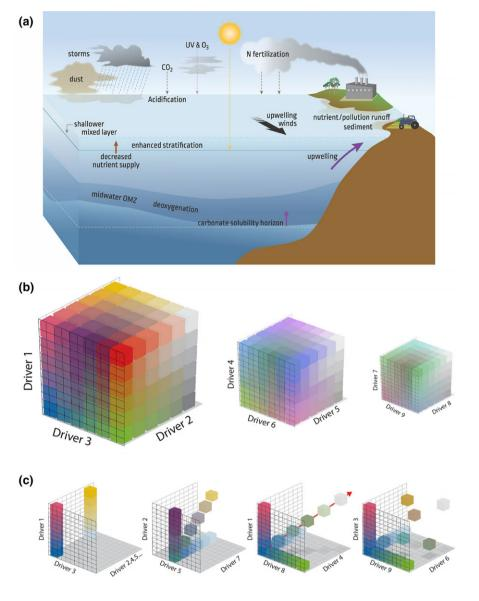
organismal phenotype without any underlying change in the genetic composition of populations) vs. evolution (change in the genetic composition of a population over time) in response to climate change forcing (Collins, Rost, & Rynearson, 2013). These experiments have generally been more multigenerational than most other manipulation studies, and have mainly focussed on microbes with short generation times (days), such that microevolution could be examined on a timescale of years (i.e. across ~1,000 generations, Collins & Bell, 2004). Such evolutionary studies have mainly targeted scenarios (e.g. Lohbeck, Riebesell, Collins, & Reusch, 2012; Lohbeck, Riebesell, & Reusch, 2012). More recently, evolutionary studies have begun to focus on interactive effects of multiple drivers (Brennan, Colegrave, & Collins, 2017; Schlüter et al., 2014) and how physiological mechanisms themselves are likely to evolve (Table 2), such as the evolution of thermal reaction norms (e.g. Listmann, LeRoch, Schluter, Thomas, Reusch, 2016). For organisms with long generation times, &



comparative studies of populations in environmental climes offer an indirect option for evolutionary study (see above).

Although single driver studies have been highly versatile and made valuable contributions to our understanding of responses, particularly when coupled with models (Table 2), they also have drawbacks. The complex nature of global ocean change (Figure 3a) means that investigations of single drivers seldom provide reliable inferences about responses in a multivariate natural environment [but see the example of Hughes et al. (2017) in Table 2]: interactive (additive, synergistic or antagonistic) and indirect effects frequently mediate the responses observed in single driver experiments (Darling & Côté, 2008; Harvey, Gwynn-Jones, & Moore, 2013), and can sometimes lead to outcomes that are not readily predictable without a deep understanding of modes of action ("ecological surprises," sensu Paine, Tegner, & Johnson, 1998). Hence, estimating the effect (s) of multiple environmental drivers is a major source of uncertainty





**FIGURE 3** Visual depiction of the steps from formulating a multiple-driver research question to identifying a tractable experimental design that addresses that question within the available resources: (a) identify and quantify all of the key drivers that define the research question; (b) identify an idealized full-factorial design defining all of the drivers (experimental treatments, here illustrated for three factors) and the range of interest for each one; (c) identify the most relevant subset and levels of drivers, and combinations thereof, to create a reduced or collapsed design that best addresses the question(s) of interest (Boyd et al., 2015; Gunst & Mason, 2009)

for projections (Darling & Côté, 2008), and so it has been repeatedly recommended that research efforts in this direction should be strengthened (e.g. Crain, Kroeker, & Halpern, 2008; Gattuso, Bijma, Gehlen, Riebesell, & Turley, 2011; Havenhand et al., 2010; Wernberg et al., 2012). Notwithstanding the ongoing valuable contributions made by single driver ocean change experiments, it is obvious that a broadening of trajectories is needed in the experimental domain space: from single to multiple drivers, connecting single organism experiments to communities and ecosystems, and linking short (i.e. acclimation) to long (i.e. adaptation) experimental durations (Riebesell & Gattuso, 2015).

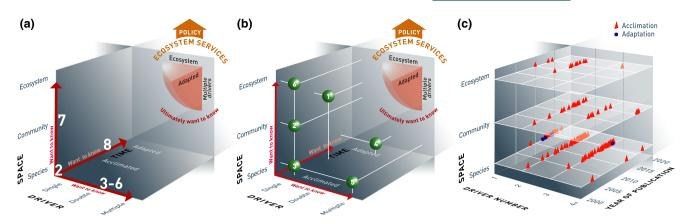
#### 3 | FROM SINGLE TO MULTIPLE DRIVERS —EXPERIMENTAL CHALLENGES

The transition from an experimental strategy that examines the effect of a single driver to one that has multiple drivers has to deal

with three main challenges (Figure 3). First, is cataloguing the various combinations of drivers (global, regional and local; Boyd & Hutchins, 2012), and levels of each driver, that are appropriate for a specific manipulation study. Second, is rationalizing the need for a conceptual holistic approach that considers all of these combinations with the need for experimental (mechanistic) reductionism, taking into account the limitations imposed by logistics and resources (Sommer, 2012; Boyd, Strzepek, Fu, & Hutchins, 2010). Third, is designing tractable experiments which address the second challenge and that can be successfully conducted, interpreted and compared with other manipulation studies to construct a broader picture of responses to ocean global change by biota across trophic levels (Boyd, 2013).

One common approach is adding more variables (drivers) in a fully factorial matrix experimental system (Figure 4a). This can quickly become impractical both logistically, and in terms of our ability to interpret the whole range of outcomes (Figure 3b). This issue is amplified as the number of levels of each driver increases. Such experimental designs are also challenging to present in a clearly

2247



**FIGURE 4** Progress in studies of ocean global change overlaid on the property-property space (termed the "RG cube") developed by Riebesell and Gattuso (2015). (a) denotes the location of sections in this review within the "RG cube"; (b) represents different experimental strategies: 1 denotes mesocosms, including FOCE experiments (e.g. Gattuso et al., 2014; Riebesell, Czerny, et al., 2013; Riebesell, Gattuso, et al. 2013); 2 is competition experiments (e.g. Moustaka-Gouni, Kormas, Scotti, Vardaka, & Sommer, 2016); 3 is a typical acclimated species under acidification (e.g. Hutchins et al., 2013); 4 is long-term (>400 generations) microevolution studies (Listmann et al., 2016; Lohbeck, Riebesell, Collins, et al., 2012; Lohbeck, Riebesell, & Reusch, 2012); 5 denotes multiple driver studies (e.g. Brennan & Collins, 2015); 6 sites of CO<sub>2</sub> natural enrichment such as CO<sub>2</sub> seeps (e.g. Fabricius et al., 2011). (c) Progress in populating the "RG cube" between 2000 and 2016 based on a survey of 171 studies (searched for using the terms "multiple," "stressor" and "marine" between 5 December 2016 and 7 February 2017, see S-materials for bibliography and classifications)

organized and intelligible fashion in a typical scientific publication format. In practice, without sacrificing replication, the maximum practical limit in a factorial matrix design is often three variables. However, robust replication (minimum triplicates, and preferably many more; see Cumming, 2008) is the foundation of experimental design, and in many cases compromising on replication can result in variable, unrepeatable, and occasionally uninterpretable outcomes. However, it is important to accept that low-or no-replication is sometimes inevitable, for example for community-scale manipulations in the field, behavioural studies where ethics or other concerns may limit sample sizes, monitoring data, observations at CO2 vents, and the analysis of natural experiments where chance events occur at a single site. Despite low levels of replication, such data can be highly valuable and still amenable to statistical analyses (Davies & Gray, 2015). The dual issues of optimizing experimental design and the preferential selection of which drivers to include in experiments are detailed in sections 4 and 5 respectively.

#### 4 | MULTIPLE DRIVER EXPERIMENTS— DESIGN, LOGISTICS AND ANALYSIS

Multiple driver experiments generally involve considerable resources (time, effort, materials) necessitating clarity around experimental hypotheses and aims. Thus, an important consideration is to ensure that the selected design unambiguously addresses these goals, and that resources are well-used. In this context, it is just as important to identify—and accept—what the planned experiment will not address. Incorporation of these principles at the planning and design stage helps to define a more valuable experiment.

An important distinction when moving to studies investigating three or more drivers is that it may necessarily involve a shift from a gradient or mechanistic approach that includes all possible interactions, to an empirical or scenario-testing approach (defined in section 2). Designs for these approaches are fundamentally different. For relatively simple experiments involving 1-3 drivers and designed to provide mechanistic understanding (Figure 3b), the relevant principles and techniques are well-established (see e.g. Quinn & Keough, 2002 and other references in Table 1). More complex designs call for alternate approaches such as those outlined below. In either case, recent developments in statistical methods have added novel, powerful and informative techniques that permit analyses to be run that were previously difficult or impossible. These include: analysis of univariate and multivariate data with unknown and heterogeneous variance structures, Bayesian techniques for estimating posterior probability distributions (rather than single *p*-values), and structural equation modelling that can identify the relative strength-and statistical significance-of direct and indirect effects in networks of many variables (e.g. Alsterberg et al., 2013).

Despite the availability of these powerful new tools, designing and running even relatively "simple" gradient experiments can be logistically challenging, since the aim is often to use multiple levels of each driver to construct response (tolerance) curves. This challenge arises because these designs become unwieldy as the number of drivers and levels increases: the total number of treatment combinations is equal to the product of the number of treatments and the number of treatment levels. Thus, the commendable aim of increasing mechanistic understanding by adding more levels of each driver causes the experiment to grow exponentially. For example, six levels for each of three drivers results in 216 combinations—without replication (Figure 3b).

Reducing the number of independent drivers permits greater replication (and, hence, greater statistical power), and/or allows for more levels of each driver (and, hence, better description of

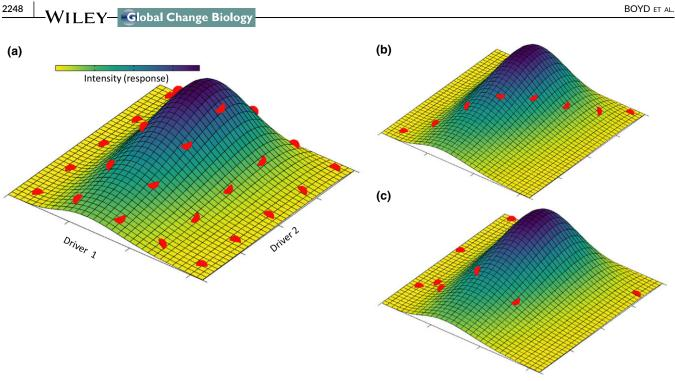


FIGURE 5 Graphical representation of multiple drivers as a landscape (the number of drivers is reduced for graphical purposes to show the landscape as a three-dimensional surface object). (a) For two environmental drivers mapping out their interplay (as might be captured by a detailed full-factorial matrix). (b) As for panel (a) but overlaid with a scenario experimental design (circles)—based on a diagonal sampling strategy (the most efficient approach); and (c) in contrast a random experimental design (circles) which poorly represents the driver landscape. The scale bar denotes the hypothetical intensity of their interactions, based on their mathematical representation. Note that the theoretical entity of such a landscape is likely to have a large stochastic component that is not considered here

response curves). This can be done in one of two, related, ways: by collapsing several variables into one (e.g. Boyd et al., 2015); or by reducing the number of interactions between drivers in the design ("reduced design," Table 2 and Figure 3). Briefly, the "collapsed design" approach (Figure 3c left) involves identifying the primary driver of interest, and testing the effects of this driver as one factor with all other drivers (the number of which will be organism-specific) simultaneously "collapsed" into a second combined driver. This creates a two-way design with relatively few treatment combinations (in comparison to the full-factorial alternative), and therefore permits the use of more levels of the factor of interest, and/or greater replication (Boyd et al., 2015). The alternative "reduced design" (see Table 1; Figure 3c centre right) tests the (single) effects of each driver independently and the (combined) interactive effects of all the drivers together, but excludes lower-order (e.g. two-way) interactions. Like the "collapsed design," this approach permits mechanistic understanding of effects of individual drivers (only), but provides a more holistic understanding of responses to their combined effects. In this case, detailed mechanisms of lower order interactions among the drivers are sacrificed in order to provide more levels of each driver, and/or greater replication and hence statistical power (see Gunst & Mason, 2009, for alternatives). For both designs, standard statistical analysis techniques such as generalized linear modelling can be used to analyse the results.

Which of these designs is most useful will depend on the question(s) to be addressed and requires a degree of knowledge about the drivers of a particular system. For example, Boyd et al. (2015) used prior information from a literature survey and pilot experiment to determine that one driver (temperature) had an overriding effect on the response variable of interest, and therefore they collapsed all the other drivers into a second combined factor. In the absence of such preliminary information, when it is unclear that one factor has overriding influence or importance, and/or when it is clear that responses to combined scenarios are required, reduced designs, or the fractional factorials of Gunst and Mason (2009), may be more informative. It should be noted that hybrids between collapsed and reduced designs can provide valuable mechanistic understanding while also testing responses to scenarios (e.g. Xu, Fu, & Hutchins, 2014). The theoretical interaction between two drivers, across all possible treatment levels can be visualized readily using a driver landscape (Figure 5), a concept borrowed from evolutionary biology in which such visualizations are employed to explore fitness or adaptive landscapes such as between genotypes and reproductive fitness (Mustonen & Lässig, 2009).

It should be noted that even when full-factorial designs using three or more drivers are logistically possible, this might not be the most informative approach. Interpreting and understanding the biological significance of statistically significant three-, four- and fiveway interactions within a meaningful conceptual framework can be challenging if not impossible.

At larger spatial scales that include multiple drivers, multivariate techniques such as ordination and structural equation modelling can

be more informative, especially for large mesocosms, or for observational designs that compare  $CO_2$  seep and vent systems with neighbouring control areas (e.g. Smith et al., 2016). Many of these designs manipulate one (or a few) key driver(s) in the field while measuring additional drivers and responses (e.g. Albright et al., 2016). These approaches at larger spatial scales epitomize a central issue in experimental design: the lack of statistical independence among drivers can constrain interpretation and inference. Nonetheless, such designs benefit from having strong ecological relevance. In the search for experimental rigour, ecological relevance should not be overlooked, as it is central to understanding how climate change will influence key ecosystem services (Pörtner et al., 2014).

With a few notable exceptions (such as FOCE, see Gattuso et al., 2014), the number of drivers that can be tested in an experimental system is inversely dependent on the size of the study organismor, more accurately, the experimental unit. For very small experimental units, such as protists in culture, testing many different levels of multiple drivers with a high degree of replication may be possible within the available resources (e.g. Brennan & Collins, 2015). Such designs provide vital context in which to interpret the results of single driver experiments, as well as begin to build a generalizable understanding of the nature and distributions of organismal responses to multiple drivers that is not based mainly on driver identity (Brennan et al., 2017). However, as the size of the experimental unit increases, the capacity to design, conduct and analyse full-factorial experiments declines because the resources needed to conduct the experiment become limiting. Provision of more resources can remove this limitation, permitting the construction of larger and/or more complex experiments.

At some point, however, the size of the experimental unit becomes severely limiting, allowing few—or perhaps only one—unit for each treatment. As for the multiple-driver examples earlier, reduced or collapsed factorial designs, and multivariate analysis techniques become increasingly important in this situation. It is important to recognize that the "limitation" of large experimental units is a logistical, and not a statistical issue. As noted above, because large mesocosms or FOCE designs encompass more ecological processes, the reduced statistical power that accrues from fewer treatments is offset by ecological relevance (see e.g. Barley & Meeuwig, 2016).

### 5 | MULTIPLE DRIVERS—RATIONALE FOR SELECTION OF DRIVERS

The wide range of constraints addressed in section 4 have important ramifications for the selection of drivers used in manipulation studies. The first aspect of selection is to identify the relevant components of the matrix of global ocean change and their projected magnitude in the coming decades. These drivers include pH, temperature, irradiance, nutrients and oxygen (Figure 2a) and sea-level rise. Superimposed on these global shifts are regional and local anthropogenic changes in marine properties that include underwater penetration of UV radiation (Gao, Helbling, Häder, & Global Change Biology -WILE

Hutchins, 2012; Gao, Xu, et al., 2012), eutrophication, freshening, point-source pollution and harvesting pressures (Boyd & Hutchins, 2012). These drivers, individually and interactively, can result in detrimental, beneficial or no effect on a specific organism. This leads to the second component of driver selection: the assembly of an inventory of biologically influential drivers that are specific to the study region and/or organism(s)/system of interest (Figure 2b). Selection of these drivers also depends on the organism(s) of interest. For instance, autotrophs can be strongly influenced by  $pCO_2$  and irradiance, heterotrophs including microbial heterotrophs are more likely to be affected directly by pH than by  $pCO_2$  (Bunse et al., 2016), and the responses of grazers to these drivers are often highly influenced by food availability (Montagnes, Morgan, Bissinger, Atkinson, & Weisse, 2008).

Thus, three of the main considerations for choosing drivers for experiments are: (1) that they are relevant in terms of projected change, i.e. they mimic change, test extreme cases, and/or examine known interactions among drivers; (2) that experiments attempt to capture the range of effects of drivers, i.e. the design contains treatments or treatment levels that could detect both detrimental and beneficial effects; and (3) to keep all other drivers at environmentally relevant levels (if pertinent to the particular experiment). The rationale for selecting drivers will differ depending on where the experimental design falls on the mechanistic vs. scenario-testing continuum (see section 9). In many cases, preliminary experiments may be required to better understand the relationship between the individual and interactive effects of multiple drivers (see Boyd et al., 2015). Such pilot data are also highly valuable for a priori power analysis to estimate levels of replication needed in the experiment (Havenhand et al., 2010). Both of these practices greatly aid the identification of experimental designs which are both tractable and interpretable (Figure 3c).

#### 6 | DISTINGUISHING INDIVIDUAL AND INTERACTIVE EFFECTS OF DRIVERS

Distinguishing-and quantifying-the individual and interactive effects of drivers requires statistical analysis of multidriver designs. Interpreting the results of such analyses can be challenging: not only are designs with three or more drivers logistically difficult (Figure 3), but responses to the hierarchies of multiple drivers may be absent, additive or multiplicative (see Table 3). Moreover, multiplicative effects of drivers (i.e. statistical interactions, or indirect effects) may often be nonlinear, the detection of which requires multiple levels of each driver-which brings the accordant combinatorial problems discussed in section 4. Interpretation of multiplicative effects of climate drivers has also been complicated by inconsistent terminology-in particular, the interpretation of "synergistic" and "antagonistic" effects (Table 3). Therefore, as a first step, we suggest responses to multiple drivers be characterized as "additive" or "multiplicative" to specify the absence or presence of an interaction, and "aggravating" or "mitigating" to specify the direction of responses. This should be ILEY- Global Change Biology

	Approximate equivalents/syn- onyms and prox-		
Term	ies	Definitions	Comments
Driver	Stressor, agent, predictor	An environmental factor that is tested for its effect on biological performance/biological systems	Attempts to harmonize use of "driver" and "pressure" recommend the DPSIRS context (see Oesterwind, Rau, & Zaiko, 2016)
Response	Effect, impact	A measure of biological performance following an event/perturbation	Responses may be at the level of genetics, biochemistry, energetics, physiology, population and community ecology, etc.
Response norm, response curve	Reaction norm	The response of a phenotype, or population ("species") to different environments	Typically applied to clones, individuals, or (occasionally) groups of individuals to describe responses to multiple levels of a driver. Rarely applied to multiple drivers although this is possible (e.g. Figure 5)
Effect size		Magnitude of response, compared to control or reference conditions	Typically measured by differences in mean, or by slope of regression line, or other statistical model
Additive effect	Aggravating or mitigating	In a statistical sense—models without interactions	In a general sense—a term used to describe the response of an organism or ecosystem to multiple drivers, where the presence of one driver does not alter the effect size of another driver
Multiplicative effect	Aggravating or mitigating	In a statistical sense—models containing a term where one or more variables are multiplied together, and are thus not additive	This is the most common form of interactive effect (see below) used in statistical models
Interactive effect		Two or more independent drivers interact if the effect of one of the drivers differs depending on the presence/intensity of another driver (on the modelled scale). Interactions are nonadditive (i.e. they are multiplicative)	The presence of an interaction can only be reliably assessed on the observed scale, i.e. for unbounded data. In other settings, terms are assessed on the modelled scale. For example, a response that shows a multiplicative effect on the observed scale in a linear model in response to two environmental factors, may show no interaction in a generalized linear model on the log scale (here, effects are additive). Hence, the model type and scales need to be specified when assessing the presence of interactions
Synergistic effect	Aggravating	Several drivers act in the same direction, and their combined effect on a response is greater than the sum of the effects of the individual drivers. Opposite: antagonistic	Commonly used in multiple driver studies to refer to aggravating interactions, indicating that the presence of one driver amplifies the response to another driver. There has been some confusion about usage and therefore we suggest emphasizing the direction and intensity of the joint effects at any one level of drivers
Antagonistic effect	Mitigating	Several drivers act in opposition, i.e. the combined effect of several drivers is smaller than the sum of the individual effects. Commonly used in multiple driver studies to refer to mitigating interactions, indicating that the presence of one driver ameliorates the response to another driver	Commonly used in multiple driver studies to refer to mitigating interactions, indicating that the presence of one driver ameliorates the response to another driver. The same caveats apply as for synergism (above)
Cumulative effect		"Cumulative effects are changes to the environment that are caused by an action in combination with other past, present and future human actions" (Hegmann et al., 1999)	This may be caused by either a single driver acting repeatedly or over prolonged periods of time, and/or multiple drivers that coincide or act successively

#### **TABLE 3** Definition of terminology relevant for multiple driver research

supplemented by quantification of the effect sizes for various exposure levels through the use of, for example, interaction plots.

Cumulative effects of multiple drivers over time are an even more complex problem field. The successive exposure to varying levels of one driver and the combined effects of several drivers may lead to cumulative effects on performance. The term "cumulative impacts" has been defined as "the effects of one or more drivers, and their interactions, added to other past, present, and reasonably foreseeable future effects of drivers" (Hegmann et al., 1999). This terminology is often used by environmental protection agencies, and forms the background to multiple driver experiments designed to support environmental impact assessments.

Several approaches are available to tease apart these differing effects on the biota. One approach involves developing suitable experimental designs with powerful statistical modelling to explore the relative influence of individual vs. interactive effects (and of increasing the numbers of drivers, without an explicit focus on their identity) in improving our ability to interpret experimental outcomes by characterizing averages or distributions of effects over many drivers (e.g. Brennan & Collins, 2015; Brennan et al., 2017). Another approach requires learning from conceptual and modelling approaches to multiple drivers' research from other disciplines such as ecotoxicology (Goussen, Price, Rendal, & Ashauer, 2016), and food safety microbiology (Meilholm & Dalgaard, 2009). Ultimately, the goal is to construct broader conceptual frameworks based on unifying principles, e.g. metabolic flux theory (Kazamia, Helliwell, Purton, & Smith, 2016; Sajitz-Hermstein & Nikoloski, 2013) that are common across taxa.

Findings from multiple driver experiments illustrate that the effects (individual vs. interactive) of drivers depend both on driver identity and driver intensity (e.g. Gao, Helbling, et al., 2012; Gao, Xu, et al., 2012; Sett et al., 2014). However, there is growing evidence that the influence of multiple drivers rapidly becomes very complex, is not necessarily additive, and that both individual and interactive driver effects can be species- or process-specific (Boyd et al., 2015; Darling & Côté, 2008). In addition, the interaction between any given pair of drivers depends on which other drivers are present, and which scenarios of each driver are being considered in the manipulation study. The underlying forcing across this rapidly expanding number of combinations is both difficult to interpret, and soon becomes logistically impossible to investigate. Such problems can be minimized, or even avoided, by use of the reduced and collapsed designs described earlier (section 4). Despite the underlying complexity of interpreting such experiments, progress is being made on both discerning emergent patterns between drivers and how it scales with the number of drivers (Brennan et al., 2017) and in identifying physico-chemical interactive mechanisms evident among drivers (Boyd et al., 2015; Brennan & Collins, 2015).

Experiments with two or three drivers based on IPCC climate change scenarios (e.g. projected pH and temperature for the present day, 2050 and 2100) can readily identify interactions among drivers. The interaction can then be categorized as synergistic or antagonistic (Darling & Côté, 2008; Folt, Chen, Moore, & Burnaford, 1999, but see Table 3); however, there is the wider issue of whether the interactive effect is linear: does it hold across the entire range of the interaction between two drivers or just for a portion of the range being examined, i.e. to what extent is the observed interaction a valid description of the relationship between drivers? Consequently, it is important to determine where each of the scenario-based treatments for multiple drivers (such as pCO<sub>2</sub> of 750 µatm and 2°C warming, year 2100) lie on a physiological performance curve (such as CO<sub>2</sub> affinity, see Hutchins et al., 2013) or a toxicant dose-response curve (see Goussen et al., 2016). Such performance-based assessments again require a stepfunction increase in experimental logistics, for example marine photoautotrophs often have ~6 physiologically influential drivers (see Bach – Global Change Biology –WILE

et al., 2013). This requires assessment of a response curve for each driver, and subsequently the need for curves across a range of conditions of interacting drivers (e.g.  $CO_2$  affinity across a range of environmentally relevant temperatures, Sett et al., 2014; Figure 5). Clearly, fundamental underpinning concepts (physiological, ecological, evolutionary) and underlying principles that are common across functional groups, such as primary producers and grazers, are needed to overcome such a Gordian Knot of combinations (Boyd, 2013).

Better understanding of the multiple modes of interaction seen in the marine environment might be obtained by adapting modelling approaches from other fields. For example, the microbial spoilage of foods is also characterized by combinations of many environmental drivers. Modelling, using ~10 relevant drivers, has revealed that sufficiently complex models can accurately predict microbial growth responses, whereas simpler models with fewer drivers do not (Mejlholm et al., 2010). Other fields such as ecotoxicology have focussed on the energetics of organisms as a means to integrate the organismal responses to a wide range of environmental drivers. For example, environmental risk assessments now integrate chemical and ecological drivers, using energy-based models (Goussen et al., 2016). Metabolic flux theory (see Kazamia et al., 2016) or other energy flux modelling approach is another promising integrative approach to multiple drivers that might be applied to marine environments to deconvolve individual and interactive effects, and to generalize from experiments on model organisms and systems. For example, planktonic foodwebs are characterized by hundreds of species, strains and ecotypes and their trophodynamics (Worden et al., 2015), yet despite this taxonomic and functional diversity, there are a finite number of cellular processes that occur, and these can be mapped at some level of resolution (Lorena, Margues, Kooijman, & Sousa, 2010; Muller & Nisbet, 2014). This need not focus solely on shared traits, and indeed could be employed for model species across different (specialized) planktonic functional groups such as calcifiers or nitrogen-fixers.

#### 7 | BRIDGING BETWEEN PHYSIOLOGICAL RESPONSES AND ECOSYSTEM IMPACTS

Understanding metabolic and physiological responses provides a baseline for untangling species and population sensitivities to environmental alterations, and hence is highly desirable in the ongoing development of ocean global change research (Figure 4). However, upscaling physiological responses to community and ecosystem impacts is challenging and remains a major aspiration in ecology (Sutherland et al., 2013). There are many confounding issues associated with such upscaling, including our lack of understanding of the role of intra- and interspecies diversity in defining ecosystem function, which limits the translation of physiological response curves to responses at the ecosystem level (Hillebrand & Matthiessen, 2009). Species deemed tolerant to a driver based on physiological responses derived from laboratory experiments may display high sensitivities in the natural environment through indirect effects of the same driver, such as modifications of their habitat or other vital

WILEY Global Change Biology

resources. For example, the deterioration of habitat complexity in a coral reef exposed to  $CO_2$  venting resulted in the loss of many macroinvertebrate groups, such as crustaceans, in spite of their assumed high physiological tolerance to ocean acidification (Fabricius, De'ath, Noonan, & Uthicke, 2014).

There is also the pressing issue of the context under which experiments are conducted. For example, the response of filter-feeding bivalves and barnacles to ocean acidification depends on the nutritional status of the animals (Pansch, Schaub, Havenhand, & Wahl, 2014; Thomsen, Casties, Pansch, Kortzinger, & Melzner, 2013). The confounding influences of concurrent direct (e.g. temperature on grazer physiology) and indirect (e.g. food quality and/or quantity) effects on other trophic levels can further complicate the interpretation of community- and ecosystem-level observations (Boyd & Hutchins, 2012). Examples of such indirect effects are alterations of prey quality impacting consumers (Montagnes et al., 2008; Rossoll et al., 2012) or vice versa—consumers mediating the effects of experimental ocean acidification and warming on primary producers (Alsterberg et al., 2013).

There is ample evidence now that community and ecosystem interactions (including competition, symbiotic/parasitic relationships and trophic interactions) can both dampen and amplify physiological sensitivities. Bottom-up and top-down processes may thereby act simultaneously. For instance, elevated  $CO_2$  has the potential to increase primary production by marine algae and plants (Kroeker et al., 2010), thereby increasing food availability, and also to alter food quality and palatability (Arnold et al., 2012; Rossoll et al., 2012). At the same time, ocean acidification raises energetic costs in many consumers, especially calcifying species. These interacting responses generate a complex interplay among the physiological susceptibility of organisms to ocean acidification, the provisioning of resources and the level of competition (Gaylord et al., 2015).

Compensatory effects may emerge from the diversity among functionally similar taxa, which widens the spectrum of responses to environmental perturbations, with population increases of tolerant taxa counteracting declines of sensitive taxa (Yachi & Loreauhervorgehen, 1999). Within a given population, phenotypic diversity will likely buffer population sensitivity to environmental drivers through the portfolio effect or functional redundancy (see Roger, Godhe, & Gamfeldt, 2012), but testing this with natural communities is not trivial. For example, the increased phenotypic diversity of natural populations, such as obtained in mesocosms, broadens the variance in "dose-response" relationships determined from laboratory experiments on isolated strains or species (Zhang et al., 2014). Likewise, small or cryptic shifts in physiological responses may be reflected more strongly at the community to ecosystem level. For instance, a 5%-10% decline in the specific growth rate of the coccolithophore Emiliania huxleyi under ocean acidification can scale up to the failure of bloom formation at the ecosystem level (Riebesell et al., 2017). An assemblage shift may thereby have a greater impact on the integrated community performance and its impact on biogeochemical processes than species-specific responses, highlighting the importance of whole community manipulation experiments for unravelling community-level impacts.

A way forward in bridging between physiological responses and community/ecosystem impacts could be in the co-design of upscaling and downscaling approaches. Insights gained at the community level could help identify those responses that prevail in the complex texture of natural ecosystems, and which require a more in-depth mechanistic understanding. In turn, improved understanding of physiological sensitivities can help to guide the design and implementation of community-level experiments. A hybrid experimental design in which subsamples from natural community experiments are interrogated physiologically (Sosik & Olson, 2007), or for their acclimatory (discrete incubators within mesocosms), or evolutionary (Scheinin, Riebesell, Rynearson, Lohbeck, & Collins, 2015; Tatters, Roleda, et al., 2013; Tatters, Schnetzer, et al., 2013), responses could be a first step in this direction. Research on ocean global change would also greatly benefit from more detailed consideration of ecological theory, which to date has been included only peripherally (Gaylord et al., 2015). Wellfounded ecological concepts, when applied in the context of ocean global change, can generate predictions and facilitate the interpretation of a range of community- and ecosystem-level impacts, such as loss in biodiversity and resilience to shifts in species assemblages and geographical ranges.

## 8 | EVOLUTION UNDER MULTIPLE DRIVERS

The majority of the experimental approaches presented in Table 2 can provide insights and information into plastic (i.e. acclimatory, days to months) responses to multiple drivers. However, over longer time scales (dozens or hundreds of generations) marine organisms can evolve in response to multiple drivers due to their high standing genetic variation (Biller, Berube, Lindell, & Chisholm, 2015; Rynearson & Armbrust, 2000) and rates of mutation. Much has already been learnt from looking at evolution through the lens of an individual (dominant) driver, and only taking other drivers into account when necessary (Figure 4). A key strength of evolution experiments is that they are usually designed with high statistical power, and are intended to be generalized, since they frame questions in terms of fitness and patterns of environmental change (Brennan et al., 2017; Schaum & Collins, 2014). Evolution experiments can also be used to investigate organism- and driver-specific questions (Hutchins et al., 2015; Lohbeck, Riebesell, Collins, et al., 2012; Lohbeck, Riebesell, & Reusch, 2012; Lohbeck, Riebesell, & Reusch, 2014). As with all experiments, there is a trade-off between generality and realism (see Sommer, 2012). For example, experiments may be done in nonmarine organisms in order to overcome logistical limitations and achieve the level of replication needed to take a "first pass" at highlevel general questions (Collins & Bell, 2004; Low-Décarie, Fussmann, & Bell, 2011). Here, we focus on comparing plastic and evolutionary responses under single drivers, and discuss the challenges in scaling up to multiple drivers and to taking into account the community/ecosystem level.

Evolution experiments using a single driver have provided insights into whether or not plastic responses are maintained, surpassed or reversed by evolution (Figure 6). This outcome is trait- and organismspecific, and there is little theory that predicts the evolution of specific traits, even in single driver environments. Some studies show that the initial (reversible) plastic response is maintained in single driver environments (Müller, Schulz, & Riebesell, 2010), or that plastic responses can become irreversibly fixed traits by evolution (Hutchins et al., 2015; Walworth, Lee, Fu, Hutchins, & Webb, 2016). In contrast, other studies show loss of function, or even trait reversion. In the marine alga Ostreococcus, an initial response to high CO2 eventually reverses to some degree under constant high CO<sub>2</sub> conditions, and more or less completely under fluctuating CO<sub>2</sub> conditions (Schaum & Collins, 2014; Schaum, Rost, & Collins, 2015). Finally, traits may evolve to surpass the plastic response, which is the expected outcome under directional selection in an environment where fitness is initially low (Elena & Lenski, 2003). Lohbeck, Riebesell, and Reusch (2012) showed that the evolutionary recovery of calcification in E. huxleyi could exceed the plastic response (i.e. cells evolved at high CO<sub>2</sub> were less compromised than expected given their initial decreases in calcification). Other experiments have revealed counter-intuitive effects over long timescales. For example, Tatters, Roleda, et al. (2013) and Tatters, Schnetzer, et al. (2013) found that the observed growth rate responses of diatoms and dinoflagellates to warming/acidification did not readily translate to enhanced competitive abilities in competitive exclusion manipulation studies.

Conceptually, the Tatters, Roleda, et al. (2013) and Tatters, Schnetzer, et al. (2013) studies are important because while evolution (genetic change within populations) depends on relative fitness (defined here as the relative growth rates of genotypes when they can interact), the long-term persistence of populations depends on absolute fitness (defined here as net population growth rates). The Lohbeck, Riebesell, and Reusch (2012) study also illustrates this point; even though there was adaptive evolution after a few hundred generations of growth under high CO<sub>2</sub>, growth and calcification rates were still lower than at control CO<sub>2</sub> levels, and it is unclear whether the increase in absolute fitness in the high CO<sub>2</sub> environment was sufficient to allow population persistence. Hence, as we scale up to multiple driver evolutionary experiments, it is evident that we need to consider both absolute and relative fitness in future studies assessing the evolutionary potential of populations, and link that to the likelihood of them persisting (Bell, 2017; Carlson, Cunningham, & Westley, 2014).

A few experiments to date have examined evolution to pairs of drivers (Gao, Helbling, et al., 2012; Gao, Xu, et al., 2012; Schlüter et al., 2014; Tatters, Roleda, et al., 2013). They suggest that plastic and evolutionary responses differ in both single and multiple driver environments, and that evolution to pairs of drivers differs from evolution to either of the single drivers (Brennan et al., 2017). The single short-term study to investigate the general effect of having different numbers of multiple drivers suggests that when there are many drivers in the environment, a few key drivers determine the strength of selection on average (Brennan et al., 2017). However, there are few

Global Change Biology

data on how and why trait evolution varies between different multidriver environments. How evolutionary responses to key drivers depend on the multidriver context in which they occur is another research topic that requires urgent attention to progress this field. Studies that reveal the interactions between specific drivers and driver intensities in key model species provide mechanistic insight, but generalizing from these studies will be difficult without advances in fundamental evolutionary theory; developing such theory will require sustained collaborations between oceanographers and evolutionary biologists. As with physiology studies, a combination of metabolic flux theory, and comparative studies showing how natural populations have adapted to different multidriver environments (Biller et al., 2015) are two potential ways forward. Empirically informed theory on the link between plastic and evolutionary responses (Chevin, Lande, & Mace, 2010; Ghalambor et al., 2015; Lande, 2014) also has the potential to leverage the results of physiology studies to make predictions about trait evolution.

The challenges of studying evolutionary responses mirror those for plasticity studies in terms of experimental design or logistics. Hence, collapsed or reduced designs (section 4) in microbial evolution experiments are one way to leverage existing evolutionary theory to address responses to multiple drivers in marine systems. One approach that has been taken to simplify the logistics of evolution experiments is to first evolve populations under a single driver such as high CO<sub>2</sub> (Hutchins et al., 2015), and then subsequently evolve these CO<sub>2</sub>-adapted populations in new environments such as nutrient limitation (Walworth, Fu, et al., 2016) or warming (Schlüter et al., 2014). This strategy avoids maintaining organisms over long periods of time in full-factorial selection regimes. A second challenge is that population genetic theory typically frames organismal responses to environmental change in terms of changes in fitness (Chevin et al., 2010; Lande, 2014), while ocean acidification and global change studies are usually concerned with the functional traits of key taxa (Lohbeck, Riebesell, & Reusch, 2012). Reconciling these two approaches—eventually via a functional trait-fitness mapping approach—will help ocean global change research to leverage the body of population genetic theory available.

Finally, the way in which drivers change, in addition to intensity and combinations of drivers involved, has the potential to impact evolutionary responses. Rates of environmental change (Collins & de Meaux, 2009; Lachapelle, Bell, & Colegrave, 2015), or the presence of environmental fluctuations (Schaum & Collins, 2014) impact adaptive responses. This is an area where there is a large body of evolutionary theory (Botero, Weissing, Wright, & Rubenstein, 2015; Collins, de Meaux, & Acquisti, 2007; Lande, 2014), which should be exploited to better guide the design of future experiments.

#### 9 | MULTIPLE DRIVER SCIENCE THAT INFORMS SOCIETY

There is an urgent need to develop multiple-driver science that can directly inform society through improved communication (e.g.

WILEY Global Change Biology

stakeholder awareness and acceptance), development of solutions (e.g. adaptation strategies) and policies (e.g. mitigation). Each requires a deep understanding of stakeholder culture, what type of information is needed to drive the changes (e.g. the social dimension, Folke, Hahn, Olsson, & Norberg, 2005), and how to efficiently deliver the message (Dupont, 2017a, 2017b; Dupont, Puncher, & Calosi, 2015). This will lead to a wide range of research questions and very different requirements for experimental strategies. A more efficient approach to influence individual behaviour is to develop scientific information directly targeting societal values. However, development of technological or policy solutions often requires more complex information such as models or experiments allowing the prediction of biological impacts at different time scales for a range of scenarios.

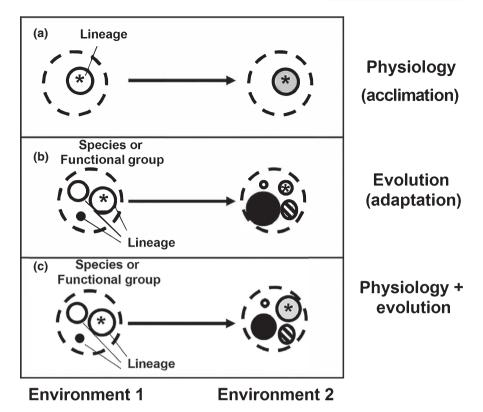
Different societal goals will naturally lead to specific research questions that can be better addressed by strategies that combine the different complementary experimental designs described above. Many of these questions have a global context, and yet most researchers work at regional scales. Local mitigation of nonglobal stressors is also one of the few tools available to management to deal with the near-term effects of global climate change (Magnan, Colombier, & Gattuso, 2015). Regional policy-focussed research requires regional projections or forecasts of the changing ocean, which are often not available (but see Bopp et al., 2013; Capone & Hutchins, 2013; Hutchins & Boyd, 2016; Meier et al., 2012). The drivers selected, and the levels of those drivers used in experiments, will typically be defined by the biological question and organism(s) of interest, and may or may not be cross-referenced to climate change scenarios (Figure 2).

The benefits of scenario testing include the development of practical methods to test for multidriver effects that integrate the modulating effects of interacting drivers, and which can be applied beyond the species-level (i.e. in community-level experimentation). Importantly, for maximum impact, the findings should be directly applicable for IPCC-type integrated assessment, in particular for making specific regional mitigation and adaptation recommendations in the coastal ocean (Schmidt & Boyd, 2016). There will inevitably be drawbacks, in particular the risk of design ambiguity with respect to representative scenarios. For example, deciding what combination and range of environmental change parameters to choose can be problematic, as there is a wide range of climate change scenarios across the IPCC (see Magnan et al., 2015). Design issues may also arise if the selection of representative parameter ranges is species- and strain-specific; this form of selection is used primarily to design experiments seeking a mechanistic understanding and often requires a priori knowledge of the specific physiological responses of the test species. Another trade-off from such a dedicated scenario-based design includes fewer insights into the additive, antagonistic or synergistic effects of interacting drivers, which may remain hidden.

The alternative approach that targets mechanistic understanding using scenario approaches (Table 2) will elucidate the mechanisms underlying individual and interactive physiological responses. While mechanistic studies are essential for developing modelling frameworks, detailed investigation of the many component processes, drivers and their interactions is likely to create rates of progress too slow to meet societal needs. Experimental designs that comprise a "hybrid" approach, that span aspects of pure scenariobased information and mechanistic understanding, are possible (see above); however, these are largely untried (but see Xu et al., 2014). Such approaches could exploit the harmonization of experimental design across parts of the scientific community (e.g. Boyd, 2013). Regardless of the approach employed, the parallel development and application of different approaches will maximize opportunities that scenario-based approaches are timely enough to inform policy, while ensuring that mechanistic approaches continue to contribute to the development of more robust models that then refine existing policy frameworks for ocean global change over longer (decadal) timescales.

## 10 | CONCLUSIONS AND RECOMMENDATIONS

- Five main strategies—paleo-proxies, modern proxies, modern observations, manipulative microcosm experiments and largevolume mesoscosm experiment enclosures—have been widely applied to better understand how marine life interacts with environmental change. All approaches to investigate biological responses to change have benefits and limitations, and there is no single ideal method. A combination of approaches targeting a specific question at different levels, often allows for additional insights.
- Although there is no clear two-way dichotomy in the multidimensional space of multiple-driver research, *mechanistic-* and *scenario-based* approaches capture the two main philosophies used to develop mechanistic understanding and to identify the consequences of a projected future state (or series of states) respectively.
- **3.** Which experimental design is most useful will depend on the question(s) to be addressed, and will require a degree of knowledge about the relevant drivers in a particular system.
- **4.** A way forward in bridging between physiological responses and community/ecosystem impacts is to codesign upscaling and downscaling approaches.
- 5. There is a growing body of evolution experiments and theory that can be used to understand biotic responses to multiple driver environmental change. However, these experiments and theory are framed in terms of the action of natural selection and fitness, and are often generic at the cost of being realistic. Understanding how these dynamics will play out in natural populations requires careful interpretation of the evolutionary literature, as well as bridging studies in natural populations or recent isolates.
- **6.** We advocate the development of scientific questions that are directly relevant for society and therefore focus on solutions,



**FIGURE 6** Interaction between physiological and evolutionary processes during trait and community composition changes due to environmental change. Circles delineated by dashed lines enclose entire populations, circles delineated by solid lines show genotypes within populations. (a) Physiological change in a focal lineage. Here, changes in trait values do not require any genetic change within the lineage. (b) Evolutionary change within a population, in the absence of a physiological response. This consists of change in the genetic composition of the population over time, seen as changes in the frequencies of lineages within the population, but the phenotypes of individual lineages do not change over time. Novel genotypes can appear in the population through migration or mutation. (c) Physiological and evolutionary change within a population. The phenotypes of individual lineages change, as indicated by a shade shift. The genetic composition of the population also changes such that the frequencies of lineages within the population changes over time. Here, the plastic response of lineages affects their fitness relative to each other, so that the outcome of evolution differs in the presence and absence of a plastic response. Panel (a) corresponds to processes measured during physiology studies; panel (b) corresponds to a subset of current ecosystem models; and panel (c) corresponds to processes measured during long-term ecology or evolution studies. Figure modified from Collins and Gardner (2009)

policy formulation and increased public awareness of these issues. Each of these complex questions can only be answered by a unique combination of experiments, designs and approaches.

- 7. In addition to selecting the most pertinent experimental designs, the large number of permutations of global, regional and local drivers raises issues about both the rationale for selecting drivers to be used in experiments, and the subsequent intercomparability of experimental findings for a wide range of species, communities, locales and provinces.
- 8. A major challenge for the ocean global change field will be to balance this need for harmonization of multidriver methodology with the scope and flexibility needed to encourage the continued development of novel approaches. This dynamic balance between intercomparability and creativity in experimental design will not be easy to achieve, but is vital to promote rapid progress in understanding biological responses to ocean global change.
- **9.** This review is part of the platform of SCOR WG149 activities to develop a web-based Best Practice Guide to aid researchers new

to the discipline to: navigate through the many permutations of multiple drivers; to optimize the most suitable experimental design for the questions(s) they wish to resolve; and to continue upskilling to further enhance their research into multiple drivers. For future updates please see https://scor149-ocean.com/.

#### ACKNOWLEDGEMENTS

We thank SCOR for funding WG149, and the support of the IAEA for a 2017 workshop that helped to evolve many of the ideas in this review. We acknowledge the valuable insights provided by three anonymous reviewers that helped to improve this manuscript. We are grateful to Peter Dillingham (University of Otago) for providing valuable feedback on Table 3, and to the ACE-CRC for funding an internship for Max Rintoul to carry out the literature search used in Figure 4c.

#### ORCID

Philip W. Boyd (D http://orcid.org/0000-0001-7850-1911

WILEY- Global Change Biology

Sinead Collins D http://orcid.org/0000-0003-3856-4285 Jean-Pierre Gattuso D http://orcid.org/0000-0002-4533-4114 Jonathan Havenhand D http://orcid.org/0000-0001-6721-7763 Marcello Vichi D http://orcid.org/0000-0002-0686-9634 Kunshan Gao D http://orcid.org/0000-0001-7365-6332 Jorge M. Navarro D http://orcid.org/0000-0001-9920-190X Göran E. Nilsson D http://orcid.org/0000-0002-3195-3053 Uta Passow D http://orcid.org/0000-0002-2296-6936

#### REFERENCES

- Albright, R., Caldeira, L., Hosfelt, J., Kwiatkowski, L., Maclaren, J. K., Mason, B. M., ... Caldeira, K. (2016). Reversal of ocean acidification enhances net coral reef calcification. *Nature*, 531, 362–365. https://d oi.org/10.1038/nature17155
- Alsterberg, C., Eklof, J. S., Gamfeldt, L., Havenhand, J. N., & Sundback, K. (2013). Consumers mediate the effects of experimental ocean acidification and warming on primary producers. *Proceedings of the National Academy of Sciences of the United States of America*, 110, 8603–8608. https://doi.org/10.1073/pnas.1303797110
- Andersson, A. J., Kline, D. I., Edmunds, P. J., Archer, S. D., Bednaršek, N., Carpenter, R. C., ... Zimmerman, R. C. (2015). Understanding ocean acidification impacts on organismal to ecological scales. *Oceanography*, 28, 16–27.https://doi.org/10.5670/oceanog.2015.xx
- Arnold, T., Mealey, C., Leahey, H., Miller, A. W., Hall-Spencer, J. M., Milazzo, M., & Maers, K. (2012). Ocean acidification and the loss of phenolic substances in marine plants. *PLoS ONE*, 7, e35107. https://d oi.org/10.1371/journal.pone.0035107
- Bach, L. T., Mackinder, L., Schulz, K. G., Wheeler, G., Schroeder, D. C., Brownlee, C., & Riebesell, U. (2013). Dissecting the impact of CO<sub>2</sub> and pH on the mechanisms of photosynthesis and calcification in the coccolithophore *Emiliania huxleyi*. *New Phytologist*, 199, 121–134. https://doi.org/10.1111/nph.12225
- Bach, L. T., Riebesell, U., Gutowska, M. A., Federwisch, L., & Schulz, K. G. (2015). A unifying concept of coccolithophore sensitivity to changing carbonate chemistry embedded in an ecological framework. *Progress in Oceanography*, 135, 125–138. https://doi.org/10.1016/j.pocean. 2015.04.012
- Baretta-Bekker, J., Riemann, B., Baretta, J., & Rasmussen, E. (1994). Testing the microbial loop concept by comparing mesocosm data with results from a dynamical simulation model. *Marine Ecology Progress Series*, 106, 187–198. https://doi.org/10.3354/meps106187
- Barley, S. C., & Meeuwig, J. J. (2016). The power and the pitfalls of largescale, unreplicated natural experiments. *Ecosystems*, 20, 331–339.
- Barry, J. P., Lovera, C., Buck, K. R., Peltzer, E. T., Taylor, J. R., Walz, P., ... Brewer, P. G. (2014). Use of a free ocean CO<sub>2</sub> enrichment (FOCE) system to evaluate the effects of ocean acidification on the foraging behavior of a deep-sea urchin. *Environmental Science & Technology*, 48, 9890–9897. https://doi.org/10.1021/es501603r
- Baumann, H. (2016). Combined effects of ocean acidification, warming, and hypoxia on marine organisms. *Limnology and Oceanography e-Lectures*, 6, 1–4. https://doi.org/10.1002/loe2.10002
- Beaufort, L., Probert, I., de Garidel-Thoron, T., Bendif, E. M., Ruiz-Pino, D., Metzl, N., . . . De Vargas, C. (2011). Sensitivity of coccolithophores to carbonate chemistry and ocean acidification. *Nature*, 476, 80–83. https://doi.org/10.1038/nature10295
- Bell, G. (2017). Evolutionary rescue. Annual Review of Ecology, Evolution, and Systematics, 48, 1.
- Biller, S. J., Berube, P. M., Lindell, D., & Chisholm, S. W. (2015). Prochlorococcus: the structure and function of collective diversity. *Nature Reviews Microbiology*, 13(1), 13–27. https://doi.org/10.1038/nr micro3378

- Bopp, L., Resplandy, L., Orr, J. C., Doney, S. C., Dunne, J. P., Gehlen, M., ... Vichi, M. (2013). Multiple stressors of ocean ecosystems in the 21st century: Projections with CMIP5 models. *Biogeosciences*, 10, 6225–6245. https://doi.org/10.5194/bg-10-6225-2013
- Botero, C. A., Weissing, F. J., Wright, J., & Rubenstein, D. R. (2015). Evolutionary tipping points in the capacity to adapt to environmental change. Proceedings of the National Academy of Sciences of the United States of America, 112, 184–189. https://doi.org/10.1073/pnas. 1408589111
- Boyd, P. W. (2013). Framing biological responses to a changing ocean. *Nature Climate Change*, 3, 530–533. https://doi.org/10.1038/nclimate 1881
- Boyd, P. W., Dillingham, P. W., McGraw, C. M., Armstrong, E. A., Cornwall, C. E., Feng, Y. y., ... Nunn, B. L. (2015). Physiological responses of a Southern Ocean diatom to complex future ocean conditions. *Nature Climate Change*, *6*, 207–213. https://doi.org/10.1038/NCLI MATE2811
- Boyd, P. W., & Hutchins, D. A. (2012). Understanding the responses of ocean biota to a complex matrix of cumulative anthropogenic change. *Marine Ecology Progress Series*, 470, 125–135.
- Boyd, P. W., Strzepek, R., Fu, F.-X., & Hutchins, D. A. (2010). Environmental control of open-ocean phytoplankton groups: Now and in the future. *Limnology and Oceanography*, 55(3), 1353–1376.
- Brennan, G. L., Colegrave, N., & Collins, S. (2017). Evolutionary consequences of multidriver environmental change in an aquatic primary producer. Proceedings of the National Academy of Sciences of the United States of America, 114, 9930–9935. https://doi.org/10.1073/pna s.1703375114
- Brennan, G., & Collins, S. (2015). Growth responses of a green alga to multiple environmental drivers. *Nature Climate Change*, 5, 892–897. https://doi.org/10.1038/nclimate2682
- Bunse, C., Lundin, D., Karlsson, C. M. G., Akram, N., Vila-Costa, M., Palovaara, J., ... Pinhassi, J. (2016). Response of marine bacterioplankton pH homeostasis gene expression to elevated CO<sub>2</sub>. *Nature Climate Change*, *6*, 483–487. https://doi.org/10.1038/NCLIMATE2914
- Capone, D. G., & Hutchins, D. A. (2013). The microbial biogeochemistry of coastal upwelling regimes in a changing ocean. *Nature Geoscience*, 6(9), 711–715. https://doi.org/10.1038/ngeo1916
- Carlson, S. M., Cunningham, C. J., & Westley, P. A. H. (2014). Evolutionary rescue in a changing world. *Trends in Ecology & Evolution*, 29(9), 521–530. https://doi.org/10.1016/j.tree.2014.06.005
- Chave, J. (2013). The problem of pattern and scale in ecology: What have we learned in 20 years? *Ecology Letters*, 16, 4–16.
- Chevin, L. M., Lande, R., & Mace, G. M. (2010). Adaptation, plasticity, and extinction in a changing environment: Towards a predictive theory. *PLoS Biology*, 8(4), e1000357.
- Collins, S., & Bell, G. (2004). Phenotypic consequences of 1000 generations of selection at elevated CO<sub>2</sub> in a green alga. *Nature*, 431, 566– 569. https://doi.org/10.1038/nature02945
- Collins, S., & de Meaux, J. (2009). Adaptation to different rates of environmental change in Chlamydomonas. Evolution; International Journal of Organic Evolution, 63(11), 2952–2965. https://doi.org/10.1111/j. 1558-5646.2009.00770.x
- Collins, S., de Meaux, J., & Acquisti, C. (2007). Adaptive walks toward a moving optimum. *Genetics*, 176(2), 1089–1099. https://doi.org/10. 1534/genetics.107.072926
- Collins, S., & Gardner, A. (2009). Integrating physiological, ecological and evolutionary timescales: A Price equation approach. *Ecology Letters*, 12, 744–757. https://doi.org/10.1111/j.1461-0248.2009.01340.x
- Collins, S., Rost, B., & Rynearson, T. A. (2013). Evolutionary potential of marine phytoplankton under ocean acidification. *Evolutionary Applications*, 7, 140–155. https://doi.org/10.1111/eva.12120
- Cornwall, C. E., Hepburn, C. D., McGraw, C. M., Currie, K. I., Pilditch, C. A., Hunter, K. A., ... Hurd, C. L. (2013). Diurnal fluctuations in seawater pH influence the response of a calcifying macroalga to ocean

acidification. Proceedings of the Royal Society B—Biological Sciences, 280, 20132201. https://doi.org/10.1098/rspb.2013.2201

- Crain, C. M., Kroeker, K., & Halpern, B. S. (2008). Interactive and cumulative effects of multiple human stressors in marine systems. *Ecology Letters*, 11, 1304–1315. https://doi.org/10.1111/j.1461-0248.2008. 01253.x
- Cubillos, J. C., Wright, S. W., Nash, G., de Salas, M. F., Griffiths, B., Tilbrook, B., ... Hallegraeff, G. M. (2007). Calcification morphotypes of the coccolithophorid Emiliania huxleyi in the Southern Ocean: Changes in 2001 to 2006 compared to historical data. *Marine Ecology Progress Series*, 348, 47–54. https://doi.org/10.3354/meps07058
- Cumming, G. (2008). Replication and p intervals: p values predict the future only vaguely, but confidence intervals do much better. *Perspectives on Psychological Science*, *3*, 286–300. https://doi.org/10. 1111/j.1745-6924.2008.00079.x
- Darling, E. S., & Côté, I. M. (2008). Quantifying the evidence for ecological synergies. *Ecology Letters*, 11, 1278–1286. https://doi.org/10. 1111/j.1461-0248.2008.01243.x
- Davies, G. M., & Gray, A. (2015). Don't let spurious accusations of pseudoreplication limit our ability to learn from natural experiments (and other messy kinds of ecological monitoring). *Ecology and Evolution*, 5, 5295–5304. https://doi.org/10.1002/ece3.1782
- Dore, J. E., Lukas, R., Sadler, D. W., Church, M. J., & Karl, D. M. (2009). Physical and biogeochemical modulation of ocean acidification in the central North Pacific. Proceedings of the National Academy of Sciences of the United States of America, 106, 12235–12240. https://doi.org/ 10.1073/pnas.0906044106
- Dunne, J. A., Saleska, S. R., Fischer, M. L., & Harte, J. (2004). Integrating experimental and gradient methods in ecological climate change research. *Ecology*, 85, 904–916. https://doi.org/10.1890/03-8003
- Dupont, S. (2017a). The OA-Africa network—Putting Africa on the ocean acidification map. Solas Event Report, 2, 4–5.
- Dupont, S. (2017b). I am the Ocean—Arts and sciences to move from ocean literacy to passion for the ocean. Journal of the Marine Biological Association of the United Kingdom, 97, 1211–1213. https://doi. org/10.1017/S0025315417000376
- Dupont, S., Havenhand, J., Thorndyke, W., Peck, L., & Thorndyke, M. (2008). Near-future level of CO<sub>2</sub>-driven ocean acidification radically affects larval survival and development in the brittlestar Ophiothrix fragilis. Marine Ecology—Progress Series, 373, 285–294. https://doi. org/10.3354/meps07800
- Dupont, S., & Pörtner, H. (2013). Get ready for ocean acidification. Nature, 498, 429. https://doi.org/10.1038/498429a
- Dupont, S., Puncher, G., & Calosi, P. (2015). Bird is the word—On the importance of ethical and effective scientific communication. *Journal* of the Marine Biological Association of the United Kingdom, 95, 863– 864. https://doi.org/10.1017/S0025315415000193
- Edwards, M., Beaugrand, G., Helaouet, P., & Coombs, S. (2013). Marine ecosystem response to the Atlantic Multidecadal Oscillation. *PLoS ONE*, 8, e57212. https://doi.org/10.1371/journal.pone.0057212
- Elena, S. F., & Lenski, R. E. (2003). Evolution experiments with microorganisms: The dynamics and genetic bases of adaptation. *Nature Reviews Genetics*, 4(6), 457–469. https://doi.org/10.1038/nrg1088
- Eppley, R. W. (1972). Temperature and phytoplankton growth in the sea. *Fishery Bulletin*, 70, 1063–1085.
- Eriander, L., Wrange, A.-L., & Havenhand, J. (2015). Simulated diurnal pH fluctuations radically increase variance in—but not the mean of— Growth in the barnacle *Balanus improvisus*. *ICES Journal of Marine Science: Journal du Conseil*, 73, 596–603.
- Fabricius, K. E., De'ath, G., Noonan, S., & Uthicke, S. (2014). Ecological effects of ocean acidification and habitat complexity on reef-associated macroinvertebrate communities. *Proceedings of the Royal Society B: Biological Sciences*, 281, 20132479.
- Fabricius, K. E., Langdon, C., Uthicke, S., Humphrey, C., Noonan, S., De'ath, G., ... Lough, J. M. (2011). Losers and winners in coral reefs

acclimatized to elevated carbon dioxide concentrations. *Nature Climate Change*, 1, 165–169. https://doi.org/10.1038/nclimate1122

- Folke, C., Hahn, T., Olsson, P., & Norberg, J. (2005). Adaptive governance of social-ecological systems. Annual Review of Environment and Resources, 30, 441–473. https://doi.org/10.1146/annurev.energy.30. 050504.144511
- Folt, C. L., Chen, C. Y., Moore, M. V., & Burnaford, J. (1999). Synergism and antagonism among multiple stressors. *Limnology and Oceanogra*phy, 44, 864–877.
- Gao, K., Helbling, E. W., Häder, D.-P., & Hutchins, D. A. (2012). Responses of marine primary producers to interactions between ocean acidification, solar radiation, and warming. *Marine Ecology Pro*gress Series, 470, 167–189. https://doi.org/10.3354/meps10043
- Gao, K., Xu, J., Gao, G., Li, Y., Hutchins, D. A., Huang, B., ... Riebesell, U. (2012). Rising CO<sub>2</sub> and increased light exposure synergistically reduce marine primary productivity. *Nature Climate Change*. https://doi.org/ 10.1038/nclimate1507
- Garland, Jr, T., & Rose, M. R. (Eds.) (2009). Experimental evolution: Concepts, methods, and applications of selection experiments. Berkeley, CA: University of California Press.
- Gattuso, J.-P., Bijma, J., Gehlen, M., Riebesell, U., & Turley, C. (2011). Ocean acidification: Knowns, unknowns and perspectives. In J.-P. Gattuso & L. Hansson (Eds.), *Ocean acidification* (pp. 291–311). Oxford, UK: Oxford University Press.
- Gattuso, J.-P., Kirkwood, W., Barry, J. P., Cox, E., Gazeau, F., Hansson, L.,
  ... Brewer, P. (2014). Free-ocean CO<sub>2</sub> enrichment (FOCE) systems:
  Present status and future developments. *Biogeosciences*, 11, 4057–4075. https://doi.org/10.5194/bg-11-4057-2014
- Gattuso, J.-P., Magnan, A., Billé, R., Cheung, W. W. L., Howes, E. L., Joos, F., ... Turley, C. (2015). Contrasting futures for ocean and society from different anthropogenic CO<sub>2</sub> emissions scenarios. *Science*, 349, aac4722. https://doi.org/10.1126/science.aac4722
- Gaylord, B., Kroeker, K. J., Sunday, J. M., Anderson, K. M., Barry, J. P., Brown, N. E., ... Harley, C. D. G. (2015). Ocean acidification through the lens of ecological theory. *Ecology*, *96*, 3–15. https://doi.org/10. 1890/14-0802.1
- Geider, R. J., MacIntyre, H. L., & Kana, T. M. (1996). A dynamic model of photoadaptation in phytoplankton. *Limnology and Oceanography*, 41, 1–15. https://doi.org/10.4319/lo.1996.41.1.0001
- Ghalambor, C. K., Hoke, K. L., Ruell, E. W., Fischer, E. K., Reznick, D. N., & Hughes, K. A. (2015). Non-adaptive plasticity potentiates rapid adaptive evolution of gene expression in nature. *Nature*, 525, 372– 375. https://doi.org/10.1038/nature15256
- Gibbs, S. J., Bown, P. R., Ridgwell, A., Young, J. R., Poulton, A. J., & O'Dea, S. A. (2016). Ocean warming, not acidification, controlled coccolithophore response during past greenhouse climate change. *Geol*ogy, 44, 59–62. https://doi.org/10.1130/G37273.1
- Goussen, B., Price, O. R., Rendal, C., & Ashauer, R. (2016). Integrated presentation of ecological risk from multiple stressors. *Scientific Reports*, 6, 36004. https://doi.org/10.1038/srep36004
- Gradoville, M. R., White, A. E., Böttjer, D., Church, M. J., & Letelier, R. M. (2014). Diversity trumps acidification: Lack of evidence for carbon dioxide enhancement of *Trichodesmium* community nitrogen or carbon fixation at Station ALOHA. *Limnology and Oceanography*, 59, 645–659. https://doi.org/10.4319/lo.2014.59.3.0645
- Gunderson, A. R., Armstrong, E. J., & Stillman, J. H. (2016). Multiple stressors in a changing world: The need for an improved perspective on physiological responses to the dynamic marine environment. *Annual Review of Marine Science*, 8, 357–378. https://doi.org/10.1146/an nurev-marine-122414-033953
- Gunst, R. F., & Mason, R. L. (2009). Fractional factorial design. Wiley Interdisciplinary Reviews: Computational Statistics, 1, 234–244. https://doi.org/10.1002/wics.27
- Hall-Spencer, J. M., Rodolfo-Metalpa, R., Martin, S., Ransome, E., Fine, M., Turner, S. M., ... Kuffner, I. B. (2008). Decreased abundance of

WILEY— Global Change Biology

crustose coralline algae due to ocean acidification. *Nature Geoscience*, 1, 114–117.

- Hale, R., Calosi, P., Mcneill, L., Mieszkowska, N., & Widdicombe, S. (2011). Predicted levels of future ocean acidification and temperature rise could alter community structure and biodiversity in marine benthic communities. *Oikos*, 120, 661–674.
- Harrison, P. J., Parslow, J. S., & Conway, H. L. (1989). Determination of nutrient uptake kinetic parameters: A comparison of methods. *Marine Ecology Progress Series*, 52, 301–312. https://doi.org/10.3354/me ps052301
- Harvey, B. P., Gwynn-Jones, D., & Moore, P. J. (2013). Meta-analysis reveals complex marine biological responses to the interactive effects of ocean acidification and warming. *Ecology and Evolution*, *3*, 1016– 1030. https://doi.org/10.1002/ece3.516
- Havenhand, J. N., Dupont, S., & Quinn, G. P. (2010). Designing ocean acidification experiments to maximise inference. In U. Riebesell, V. J. Fabry, L. Hansson, & J.-P. Gattuso (Eds.), *Guide to best practices for* ocean acidification research and data reporting (pp. 67–80). Luxembourg: Publications Office of the European Union.
- Hegmann, G., Cocklin, C., Creasey, R., Dupuis, S., Kennedy, A., Kingsley, L., ... Stalker, D. (1999). *Cumulative effects assessment practitioners* guide. Prepared for the Canadian Environmental Assessment Agency by the Cumulative, Effects Assessment Working Group and AXYS Environmental Consulting Ltd. Retrieved from http://www.ceaa-acee. gc.ca/default.asp?lang=En&n=43952694-1
- Hillebrand, H., & Matthiessen, B. (2009). Biodiversity in a complex world: Consolidation and progress in functional biodiversity research. *Ecology Letters*, 12, 1405–1419. https://doi.org/10.1111/j.1461-0248. 2009.01388.x
- Hönisch, B., Ridgwell, A., Schmidt, D. N., Thomas, E., Gibbs, S. J., Sluijs, A., ... Williams, B. (2012). The geological record of ocean acidification. *Science*, 335, 1058–1063. https://doi.org/10.1126/science. 1208277
- Hughes, T. P., Kerry, J. T., Álvarez-Noriega, M., Álvarez-Romero, J. G., Anderson, K. D., Baird, A. H., ... Wilson, S. K. (2017). Global warming and recurrent mass bleaching of corals. *Nature*, 543, 373–377. https://doi.org/10.1038/nature21707
- Hutchins, D. A., & Boyd, P. W. (2016). Marine phytoplankton and the changing ocean iron cycle. *Nature Climate Change*, *6*, 1071–1079.
- Hutchins, D. A., Fu, F. X., Webb, E. A., Walworth, N., & Tagliabue, A. (2013). Taxon-specific response of marine nitrogen fixers to elevated carbon dioxide concentrations. *Nature Geoscience*, 6(9), 790–795. https://doi.org/10.1038/ngeo1858
- Hutchins, D. A., Mulholland, M. R., & Fu, F.-X. (2009). Nutrient cycles and marine microbes in a CO<sub>2</sub>-enriched ocean. Oceanography, 22, 128–145. https://doi.org/10.5670/oceanog
- Hutchins, D. A., Walworth, N., Webb, E. A., Saito, M. A., Moran, D., McIlvin, M. R., ... Fu, F.-X. (2015). Irreversibly increased N<sub>2</sub> fixation in *Trichodesmium* experimentally adapted to high CO<sub>2</sub>. *Nature Communications*, 6, 8155. https://doi.org/10.1038/ncomms9155
- IPCC (2013). Summary for policymakers. In T. F. Stocker, D. Qin, G.-K. Plattner, M. Tignor, S. K. Allen, J. Boschung, A. Nauels, Y. Xia, V. Bex, & P. M. Midgley (Eds.), Climate Change 2013: The Physical Science Basis. Contribution of Working Group I to the Fifth Assessment Report of the Intergovernmental Panel on Climate Change (pp. 1–32). Cambridge, UK and New York, NY: Cambridge University Press.
- IPCC (2014). Summary for policymakers. In C. B. Field, V. R. Barros, D. J. Dokken, K. J. Mach, M. D. Mastrandrea, T. E. Bilir, M. Chatterjee, K. L. Ebi, Y. O. Estrada, R. C. Genova, B. Girma, E. S. Kissel, A. N. Levy, S. MacCracken, P. R. Mastrandrea, & L. L. White (Eds.), Climate Change 2014: Impacts, Adaptation, and Vulnerability. Part A: Global and Sectoral Aspects. Contribution of Working Group II to the Fifth Assessment Report of the Intergovernmental Panel on Climate Change (pp. 1–32). Cambridge, UK and New York, NY: Cambridge University Press.

- Kawecki, T. J., Lenski, R. E., Ebert, D., Hollis, B., Olivieri, I., & Whitlock, M. C. (2012). Experimental evolution. *Trends in Ecology & Evolution*, 27, 547–560. https://doi.org/10.1016/j.tree.2012.06.001
- Kazamia, E., Helliwell, K. E., Purton, S., & Smith, A. G. (2016). How mutualisms arise in phytoplankton communities: Building eco-evolutionary principles for aquatic microbes. *Ecology Letters*, 2016(19), 810–822. https://doi.org/10.1111/ele.12615
- Krause, E., Wichels, A., Giménez, L., Lunau, M., Schilhabel, M. B., & Gerdts, G. (2012). Small changes in pH have direct effects on marine bacterial community composition: A microcosm approach. *PLoS ONE*, 7, e47035. https://doi.org/10.1371/journal.pone.0047035
- Kroeker, K. J., Kordas, R. L., Crim, R. N., Hendriks, I. E., Ramajo, L., Singh, G. G., ... Gattuso, J. P. (2013). Impacts of ocean acidification on marine biota: Quantifying variation in sensitivity among organisms and life stages and at elevated temperature. *Global Change Biology*, 19, 1884–1896. https://doi.org/10.1111/gcb.12179
- Kroeker, K. J., Kordas, R. L., Crim, R. N., & Singh, G. G. (2010). Meta-analysis reveals negative yet variable effects of ocean acidification on marine organisms. *Ecology Letters*, 2010(13), 1419–1434. https://doi.org/10.1111/j.1461-0248.2010.01518
- Lachapelle, J., Bell, G., & Colegrave, N. (2015). Experimental adaptation to marine conditions by a freshwater alga. Evolution; International Journal of Organic Evolution, 69, 2662–2675. https://doi.org/10.1111/ evo.12760
- Lande, R. (2014). Evolution of phenotypic plasticity and environmental tolerance of a labile quantitative character in a fluctuating environment. *Journal of Evolutionary Biology*, 27(5), 866–875. https://doi.org/ 10.1111/jeb.12360
- Langer, G., Nehrke, G., Probert, I., Ly, J., & Ziveri, P. (2009). Strainspecific responses of *Emiliania huxleyi* to changing seawater carbonate chemistry. *Biogeosciences*, 6, 2637–2646.
- Law, C. S., Breitbarth, E., Hoffmann, L. J., McGraw, C. M., Langlois, R. J., LaRoche, J., ... Safi, K. A. (2012). No stimulation of nitrogen fixation by non-filamentous diazotrophs under elevated CO<sub>2</sub> in the South Pacific. *Global Change Biology*, *18*, 3004–3014. https://doi.org/10. 1111/j.1365-2486.2012.02777.x
- Lenski, R. E. (2017). What is adaptation by natural selection? Perspectives of an experimental microbiologist. *PLoS Genetics*, 13(4), e1006668. https://doi.org/10.1371/journal.pgen.1006668
- Listmann, L., LeRoch, M., Schluter, L., Thomas, M. K., & Reusch, T. B. H. (2016). Swift thermal reaction norm evolution in a key marine phytoplankton species. *Evolutionary Applications*, 9, 1156–1164. https://doi. org/10.1111/eva.12362
- Lohbeck, K. T., Riebesell, U., Collins, S., & Reusch, T. B. H. (2012). Functional genetic divergence in high CO<sub>2</sub> adapted *Emiliania huxleyi* populations. *Evolution*, 67, 1892–1900.
- Lohbeck, K. T., Riebesell, U., & Reusch, T. B. H. (2012). Adaptive evolution of a key phytoplankton species to ocean acidification. *Nature Geoscience*, 5, 346–351. https://doi.org/10.1038/NGEO1441
- Lohbeck, K. T., Riebesell, U., & Reusch, T. B. H. (2014). Gene expression changes in the coccolithophore *Emiliania huxleyi* after 500 generations of selection to ocean acidification. *Proceedings of the Royal Society B: Biological Sciences*, 281, 20140003. https://doi.org/10.1098/ rspb.2014.0003
- Lorena, A., Marques, G. M., Kooijman, S. A. L. M., & Sousa, T. (2010). Stylized facts in microalgal growth: Interpretation in a dynamic energy budget context. *Philosophical Transactions of the Royal Society B*—*Biological Sciences*, 365, 3509–3521. https://doi.org/10.1098/rstb. 2010.0101
- Low-Décarie, E., Fussmann, G. F., & Bell, G. (2011). The effect of elevated CO<sub>2</sub> on growth and competition in experimental phytoplankton communities. *Global Change Biology*, 17, 2525–2535. https://doi.org/ 10.1111/j.1365-2486.2011.02402.x
- Magnan, A. K., Colombier, M., & Gattuso, J.-P. (2015). Implications of the Paris agreement for the ocean. *Nature Climate Change*, 6, 732–735.

Global Change Biology

- Meier, H. E. M., Andersson, H. C., Arheimer, B., Blenckner, T., Chubarenko, B., Donnelly, C., ... Zorita, E. (2012). Comparing reconstructed past variations and future projections of the Baltic Sea ecosystem-first results from multi-model ensemble simulations. *Environmental Research Letters*, 7, 034005. https://doi.org/10.1088/1748-9326/7/3/034005
- Mejlholm, O., & Dalgaard, P. (2009). Development and validation of an extensive growth and growth boundary model for *Listeria monocyto*genes in lightly preserved and ready-to-eat shrimp. *Journal of Food Protection*, 72, 2132–2143. https://doi.org/10.4315/0362-028X-72. 10.2132
- Mejlholm, O., Gunvig, A., Borggaard, C., Blom-Hanssen, J., Mellefont, L., Ross, T., ... Dalgaard, P. (2010). Predicting growth rates and growth boundary of *Listeria monocytogenes* – An international validation study with focus on processed and ready- to-eat meat and seafood. *International Journal of Food Microbiology*, 141, 137–150. https://doi. org/10.1016/j.ijfoodmicro.201
- Montagnes, D. J. S., Morgan, G., Bissinger, J., Atkinson, D., & Weisse, T. (2008). Short-term temperature change may impact freshwater carbon flux: A microbial perspective. *Global Change Biology*, 14, 1–16. https://doi.org/10.1111/j.1365-2486.2008.01700.x
- Moustaka-Gouni, M., Kormas, K. A., Scotti, M., Vardaka, E., & Sommer, U. (2016). Warming and acidification effects on planktonic heterotrophic pico- and nanoflagellates in a mesocosm experiment. *Protist*, 167, 389–410. https://doi.org/10.1016/j.protis.2016.06.004
- Muller, E. B., & Nisbet, R. M. (2014). Dynamic energy budget modeling reveals the potential of future growth and calcification for the coccolithophore *Emiliania huxleyi* in an acidified ocean. *Global Change Biology*, 20, 2031–2038. https://doi.org/10.1111/gcb.12547
- Müller, M. N., Schulz, K. G., & Riebesell, U. (2010). Effects of long-term high CO<sub>2</sub> exposure on two species of coccolithophores. *Biogeo-sciences*, 7(3), 1109–1116. https://doi.org/10.5194/bg-7-1109-2010
- Mustonen, V., & Lässig, M. (2009). From fitness landscapes to seascapes: Non-equilibrium dynamics of selection and adaptation. *Trends in Genetics*: TIG, 25(3), 111–119. https://doi.org/10.1016/j.tig.2009.01.002
- Oesterwind, D., Rau, A., & Zaiko, A. (2016). Drivers and pressures: Untangling the terms commonly used in marine science and policy. *Journal of Environmental Management*, 181, 8–15. https://doi.org/10. 1016/j.jenvman.2016.05.058
- Paine, R. T., Tegner, M. J., & Johnson, E. A. (1998). Compounded perturbations yield ecological surprises. *Ecosystems*, 1, 535–554. https://doi.org/10.1007/s100219900049
- Pansch, C., Schaub, I., Havenhand, J., & Wahl, M. (2014). Habitat traits and food availability determine the response of marine invertebrates to ocean acidification. *Global Change Biology*, 20, 765–777. https://d oi.org/10.1111/gcb.12478
- Parker, L. M., O'Connor, W. A., Raftos, D. A., Pörtner, H.-O., & Ross, P. M. (2015). Persistence of positive carryover effects in the oyster, *Saccostrea glomerata*, following transgenerational exposure to ocean acidification. *PLoS ONE*, 10, e0132276. https://doi.org/10.1371/jour nal.pone.0132276
- Phillimore, A. B., Hadfield, J. D., Jones, O. R., & Smithers, R. J. (2010). Differences in spawning date between populations of common frog reveal local adaptation. *Proceedings of the National Academy of Sciences of the United States of America*, 107, 8292–8297. https://doi. org/10.1073/pnas.0913792107
- Poore, A. G. B., Graba-Landry, A., Favret, M., Sheppard Brennand, H. B., Byrne, M., & Dworjanyn, S. A. (2013). Direct and indirect effects of ocean acidification and warming on a marine plant–herbivore interaction. *Oecologia*, 173, 1113–1124. https://doi.org/10.1007/s00442-013-2683-y
- Pörtner, H.-O. (2012). Integrating climate-related stressor effects on marine organisms: Unifying principles linking molecule to ecosystem-level changes. *Marine Ecology Progress Series*, 470, 273–290. https://doi. org/10.3354/meps10123

- Pörtner, H.-O., & Grieshaber, M. K. (1993). Critical PO<sub>2</sub> (s) in oxyconforming and oxyregulating animals: Gas exchange, metabolic rate and the mode of energy production. In J. E. P. W. Bicudo (Ed.), *The vertebrate gas transort cascade: Adaptations to environment and mode of life* (pp. 330–357). Boca Raton, FL: CRC Press Inc.
- Pörtner, H.-O., Karl, D. M., Boyd, P. W., Cheung, W. W. L., Lluch-Cota, S. E., Nojiri, Y., ... Zavialov, P. O. (2014). Ocean systems. In C. B. Field, V. R. Barros, D. J. Dokken, K. J. Mach, M. D. Mastrandrea, T. E. Bilir, M. Chatterjee, K. L. Ebi, Y. O. Estrada, R. C. Genova, B. Girma, E. S. Kissel, A. N. Levy, S. MacCracken, P. R. Mastrandrea, & L. L. White (Eds.), *Climate change 2014: Impacts, adaptation, and vulnerability. Part A: Global and sectoral aspects. Contribution of Working Group II to the Fifth Assessment Report of the intergovernmental panel on climate change (pp. 411–484). Cambridge, UK: Cambridge University Press.*
- Quinn, G., & Keough, M. (2002). Experimental design and data analysis for biologists. Cambridge, UK: Cambridge University Press. https://doi. org/10.1017/CBO9780511806384
- Ridgwell, A., Schmidt, D. N., Turley, C., Brownlee, C., Maldonado, M. T., Tortell, P., & Young, J. R. (2009). From laboratory manipulations to Earth system models: Scaling calcification impacts of ocean acidification. *Biogeosciences*, 6, 2611–2623. https://doi.org/10.5194/bg-6-2611-2009
- Riebesell, U., Bach, L. T., Bellerby, R. G. J., Bermudez, R., Boxhammer, T., Czerny, J., ... Schulz, K. G. (2017). Ocean acidification impairs competitive fitness of a predominant pelagic calcifier. *Nature Geoscience*, 10, 19–24. https://doi.org/10.1038/ngeo2854
- Riebesell, U., Czerny, J., von Bröckel, K., Boxhammer, T., Büdenbender, J., Deckelnick, M., ... Schulz, K. G. (2013). Technical Note: A mobile sea-going mesocosm system—New opportunities for ocean change research. *Biogeosciences*, 10, 1835–1847. https://doi.org/10.5194/bg-10-1835-2013
- Riebesell, U., & Gattuso, J.-P. (2015). Lessons learned from ocean acidification research. *Nature Climate Change*, 5, 12–14. https://doi.org/10. 1038/nclimate2456
- Riebesell, U., Gattuso, J.-P., Thingstad, T. F., & Middelburg, J. J. (2013). Arctic ocean acidification: Pelagic ecosystem and biogeochemical responses during a mesocosm study. *Biogeosciences*, 10, 5619–5626. https://doi.org/10.5194/bg-10-5619-2013
- Riebesell, U., Fabry, V. J., Hansson, L., & Gattuso, J. P. (eds) (2010). Guide to best practices for ocean acidification research and data reporting (p. 260). Luxembourg. Publications Office of the European Union.
- Ries, J. B., Cohen, A. L., & McCorkle, D. C. (2009). Marine calcifiers exhibit mixed responses to CO<sub>2</sub>-induced ocean acidification. *Geology*, 37, 1131–1134. https://doi.org/10.1130/G30210A.1
- Rivero-Calle, S., Gnanadesikan, A., Del Castillo, C. E., Balch, W. M., & Guikema, S. D. (2015). Multidecadal increase in North Atlantic coccolithophores and the potential role of rising CO<sub>2</sub>. *Science*, 350, 1533–1537. https://doi.org/10.1126/science.aaa8026
- Roger, F., Godhe, A., & Gamfeldt, L. (2012). Genetic diversity and ecosystem functioning in the face of multiple stressors. *PLoS ONE*, 7, e45007. https://doi.org/10.1371/journal.pone.0045007
- Rossoll, D., Bermudez, R., Hauss, H., Schulz, K. G., Riebesell, U., Sommer, U., & Winder, M. (2012). Ocean acidification-induced food quality deterioration constrains trophic transfer. *PLoS ONE*, 7, e34737. https://doi.org/10.1371/journal.pone.0034737
- Rynearson, T. A., & Armbrust, E. V. (2000). DNA fingerprinting reveals extensive genetic diversity in a field population of the centric diatom *Ditylum brightwellii. Limnology and Oceanography*, 45, 1329–1340. https://doi.org/10.4319/lo.2000.45.6.1329
- Saito, M., Goepfert, T. J., & Ritt, J. T. (2008). Some thoughts on the concept of colimitation: Three definitions and the importance of bioavailability. *Limnology and Oceanography*, 53(1), 276–290. https://doi.org/ 10.4319/lo.2008.53.1.0276

- Sajitz-Hermstein, M., & Nikoloski, Z. (2013). Structural control of metabolic flux. *PLoS Computational Biology*, 9(12), e1003368. https://doi. org/10.1371/journal.pcbi.1003368
- Schaum, C. E., & Collins, S. (2014). Plasticity predicts evolution in a marine alga. Proceedings of the Royal Society B: Biological Sciences, 281 (October), 20141486. https://doi.org/10.1098/rspb.2014.1486
- Schaum, E. C., Rost, B., & Collins, S. (2015). Environmental stability affects phenotypic evolution in a globally distributed marine picoplankton. *The ISME Journal*, 10, 75–84. https://doi.org/10.1038/is mej.2015.102
- Scheiner, S. M., & Gurevitch, J. (Eds.). (1993). The design and analysis of ecological experiments. New York, NY: Chapman & Hall. 445 pp. ISBN 0-412-0356 1-8.
- Scheinin, M., Riebesell, U., Rynearson, T. A., Lohbeck, K. T., & Collins, S. (2015). Experimental evolution gone wild. *Journal of the Royal Society Interface*, 12(106), 20150056–20150056. https://doi.org/10.1098/ rstb.2012.0437
- Schlüter, L., Lohbeck, K. T., Gutowska, M. A., Gröger, J. P., Riebesell, U., & Reusch, T. B. H. (2014). Adaptation of a globally important coccolithophore to ocean warming and acidification. *Nature Climate Change*, 4(11), 1024–1030. https://doi.org/10.1038/nclimate 2379
- Schmidt, D., & Boyd, P. W. (2016). Forecast ocean variability. Nature, 539, 162–163. https://doi.org/10.1038/539162a
- Schulz, K. G., Bach, L. T., Bellerby, R. G. J., Bermúdez, R., Büdenbender, J., Boxhammer, T., ... Riebesell, U. (2017). Phytoplankton blooms at increasing levels of atmospheric carbon dioxide: Experimental evidence for negative effects on prymnesiophytes and positive on small picoeukaryotes. *Frontiers in Marine Science*, 4, 64. https://doi.org/10. 3389/fmars.2017.00064
- Schulze, E. D., Scholes, R. J., Ehleringer, J., Hunt, L. A., Canadell, J., Chapin, F. S., & Steffen, W. L. (1999). The study of ecosystems in the context of global change. In B. Walker, W. Steffen, J. Canadell, & J. Ingram (Eds.), The terrestrial biosphere and global change—Implications for natural and managed ecosystems (pp. 19–44). Cambridge, UK: Cambridge University Press.
- Sett, S., Bach, L. T., Koch-Klavsen, S., Lebrato, M., Oschlies, A., Riebesell, U., & Schulz, K. G. (2014). Temperature modulates coccolithophorid sensitivity of growth, photosynthesis and calcification to increasing seawater pCO<sub>2</sub>. *PLoS ONE*, 9(2), e88308. https://doi.org/10.1371/ journal.pone.0088308
- Smith, J. N., De'ath, G., Richter, C., Cornils, A., Hall-Spencer, J. M., & Fabricius, K. E. (2016). Ocean acidification reduces demersal zooplankton that reside in tropical coral reefs. *Nature Climate Change*, 6, 1124–1129. https://doi.org/10.1038/NCLIMATE3122
- Sommer, U. (2012). Experimental systems in aquatic ecology. In *eLS*. Chichester, UK: John Wiley & Sons Ltd. Retrieved from http:// www.els.net. https://doi.org/10.1002/9780470015902.a0003180. pub2
- Sommer, U., Adrian, R., Bauer, B., & Winder, M. (2012). The response of temperate aquatic ecosystems to global warming: Novel insights from a multidisciplinary project. *Marine Biology*, 159, 2367–2377. https://d oi.org/10.1007/s00227-012-2085-4
- Sosik, H. M., & Olson, R. J. (2007). Automated taxonomic classification of phytoplankton sampled with imaging-inflow cytometry. *Limnology and Oceanography: Methods*, 5, 204–216. https://doi.org/10.4319/lom. 2007.5.204
- Stewart, R. I. A., Dossena, M., Bohan, D. A., Jeppesen, E., Kordas, R. L., Ledger, M. E., ... Woodward, G. (2013). Mesocosm experiments as a tool for ecological climate-change research. *Advances in Ecological Research*, 48, 71–181. https://doi.org/10.1016/B978-0-12-417199-2. 00002-1
- Sutherland, W. J., Freckleton, R. P., Godfray, H. C. J., Beissinger, S. R., Benton, T., Cameron, D. D., ... Wiegand, T. (2013). Identification of

100 fundamental ecological questions. *Journal of Ecology*, 101, 58–67. https://doi.org/10.1111/1365-2745.12025

- Tatters, A. O., Roleda, M. Y., Schnetzer, A., Fu, F., Hurd, C. L., Boyd, P. W., ... Hutchins, D. A. (2013). Short- and long-term conditioning of a temperate marine diatom community to acidification and warming. *Philosophical Transactions of the Royal Society B: Biological Sciences*, 368(1627), 20120437–20120437. https://doi.org/10.1098/rspb. 2012.2598
- Tatters, A. O., Schnetzer, A., Fu, F.-X., Lie, A. Y. A., Caron, D. A., & Hutchins, D. A. (2013). Short- versus long-term responses to changing CO<sub>2</sub> in a coastal dinoflagellate bloom: Implications for interspecific competitive interactions and community structure. *Evolution*, 67(7), 1879–1891. https://doi.org/10.1111/evo.12029 https://doi.org/10. 1111/evo.12029
- Taucher, J., Haunost, M., Boxhammer, T., Bach, L. T., Alguero-Muniz, M., & Riebesell, U. (2017). Influence of ocean acidification on plankton community structure during a winter-to-summer succession: An imaging approach indicates that copepods can benefit from elevated CO<sub>2</sub> via indirect food web effects. *PLoS ONE*, 12(2), e0169737. https://d oi.org/10.1371/journal.pone.0169737
- Thomsen, J., Casties, I., Pansch, C., Kortzinger, A., & Melzner, F. (2013). Food availability outweighs ocean acidification effects in juvenile *Mytilus edulis*: Laboratory and field experiments. *Global Change Biol*ogy, 19, 1017–1027. https://doi.org/10.1111/gcb.12109
- Thresher, R. E., Tilbrook, B. D., Fallon, S., Wilson, N. C., & Adkins, J. (2011). Effects of chronic low carbonate saturation levels on the distribution growth and skeletal chemistry of deep-sea corals and other seamount megabenthos. *Marine Ecology Progress Series*, 442, 87–99. https://doi.org/10.3354/meps09400
- Walworth, N. G., Fu, F.-X., Webb, E. A., Saito, M. A., Moran, D., Mcllvin, M. R., ... Hutchins, D. A. (2016). Mechanisms of increased *Trichodesmium* fitness under iron and phosphorus co-limitation in the present and future ocean. *Nature Communications*, 7, 12081. https://doi.org/10.1038/ncomms12081
- Walworth, N. G., Lee, M. D., Fu, F.-X., Hutchins, D. A., & Webb, E. A. (2016). Molecular and physiological evidence of genetic assimilation to high CO<sub>2</sub> in the marine nitrogen fixer *Trichodesmium*. *Proceedings* of the National Academy of Sciences of the United States of America, 113, E7367–E7374. https://doi.org/10.1073/pnas.1605202113 https://doi.org/10.1073/pnas.1605202113
- Wernberg, T., Smale, D., & Thomsen, M. (2012). A decade of climate change experiments on marine organisms: Procedures, patterns and problems. *Global Change Biology*, 18, 1491–1498. https://doi.org/10. 1111/j.1365-2486.2012.02656.x
- Worden, A. Z., Follows, M. J., Giovannoni, S. J., Wilken, S., Zimmerman, A. E., & Keeling, P. J. (2015). Rethinking the marine carbon cycle: Factoring in the multifarious lifestyles of microbes. *Science*, 347, 1257594. https://doi.org/10.1126/science.1257594
- Xu, K., Fu, F.-X., & Hutchins, D. A. (2014). Comparative responses of two dominant Antarctic phytoplankton taxa to interactions between ocean acidification, warming, irradiance, and iron availability. *Limnol*ogy and Oceanography, 59, 919–931.
- Yachi, S., & Loreauhervorgehen, M. (1999). Biodiversity and ecosystem productivity in a fluctuating environment: The insurance hypothesis. Proceedings of the National Academy of Sciences of the United States of America, 96, 1463–1468. https://doi.org/10.1073/pnas.96. 4.1463
- Yang, Y., Hansson, L., & Gattuso, J.-P. (2016). Data compilation on the biological response to ocean acidification: An update. *Earth System Science Data*, 8, 79–87. https://doi.org/10.5194/essd-8-79-2016
- Zeebe, R. E., Ridgwell, A., & Zachos, J. C. (2016). Anthropogenic carbon release rate unprecedented during the past 66 million years. *Nature Geoscience*, 9, 325–329. https://doi.org/10.1038/ NGEO2681

Zhang, Y., Klapper, R., Lohbeck, K. T., Bach, L. T., Schulz, K. G., Reusch, T. B. H., & Riebesell, U. (2014). Between- and within-population variations in thermal reaction norms of the coccolithophore *Emiliania huxleyi*. *Limnology and Oceanography*, *59*, 1570–1580. https://doi.org/ 10.4319/lo.2014.59.5.1570

#### SUPPORTING INFORMATION

Additional Supporting Information may be found online in the supporting information tab for this article.

How to cite this article: Boyd PW, Collins S, Dupont S, et al. Experimental strategies to assess the biological ramifications of multiple drivers of global ocean change—A review. *Glob Change Biol.* 2018;24:2239–2261. <u>https://doi.org/10.1111/gcb.14102</u>